

Statistics Report January 2025

Brendan J. Sheehan Administrative and Presiding Judge

TABLE OF CONTENTS

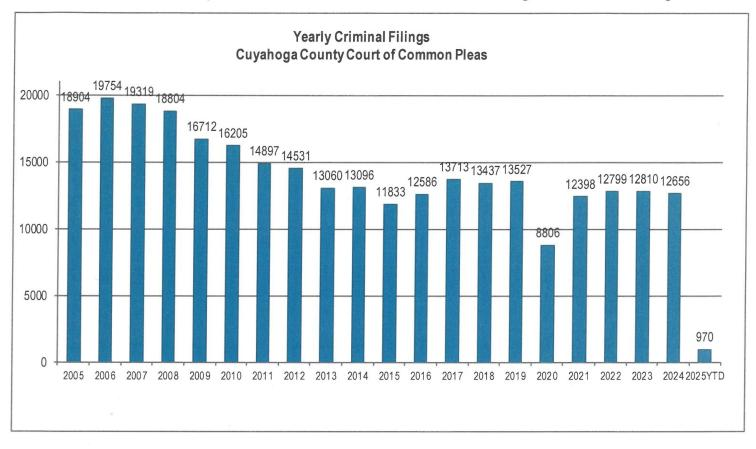
Criminal Statistics

Newly Filed, Re-Activated and Transferred in Cases	4
Yearly Criminal Terminations	5
Pending Criminal Cases End of Period	6
Clearance Rate	7
Arrest to Disposition Timeline	8
Average Arrest to Disposition Timeline (Jail Cases)	9
Average Arrest to Disposition Timeline (Non-Jail Cases)	10
Average Arrest to Disposition Timeline (Jail and Non-Jail Cases)	11
Yearly Average Arrest to Disposition Timeline	12
Indictments and Informations Filed With the Clerk of Courts	13
Bail Case Arraignment Activity	14
Overall Arraignment Statistics	15
Foreclosure Statistics	
Total Pending Judicial Foreclosure Cases Referred to Magistrates	17
Total Pending Tax Lien & Certificate Cases Referred to Magistrates	18
Percentage of Pending Judicial Foreclosure Cases By Filing Year	19
Judicial Foreclosure Clearance Rate Year 2024	20
Avg. Number of Days to Disp. (Excl. Bank. Stays & Tax Lien & Tax Cert.)	21
Avg. Number of Days to Disp. (Excl. Bank. Stays & Incl. Tax Lien & Tax Cert.)	22
Total New Judicial Foreclosure Filings	23
New Marsh of Lien/Quiet Title/Partition Case Filings for Years 2011 – 2024 YTD	23
New Marsh of Lien/Quiet Title/Partition Case Filings by month for 2024 YTD	24
New Tax Lien & Certificate Filings for Years 2011 – 2024 YTD	25
New Tax Lien & Certificate Filings by Month for Year 2024 YTD	25
Total New Judicial Foreclosure Filings Years 2011 – 2024 YTD	26
Total New Judicial Foreclosure Filings by Month for Year 2024 YTD	26
Magistrate's Monthly Reports	27
Report CMSR1062 - Judicial Foreclosure Statistics by Judge	35
Monthly Summary	41
Year to Date Summary	43
Corrections/Adjustments	45

Criminal Case Statistics

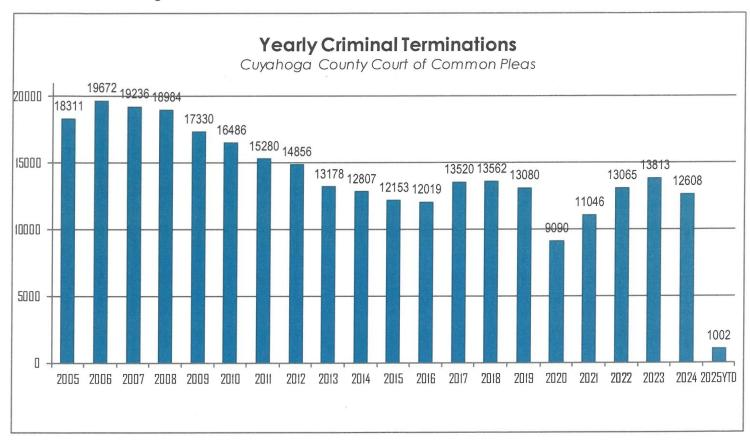
Newly Filed, Re-Activated and Transferred in Cases

The following chart is a representation of all filed cases in Cuyahoga County Court of Common Pleas from 2005 – January 2025. Newly filed cases are defined as having been arraigned and assigned to a Judge. Re-activated cases are defined as cases where a defendant was unavailable for trial and has now become ready to proceed. Transferred cases are defined as cases moved from one judge's docket to another. This could be due to re-assignment to a Mental Health Judge or after additional information indicates that by Court rule, the case should have been assigned to another Judge.



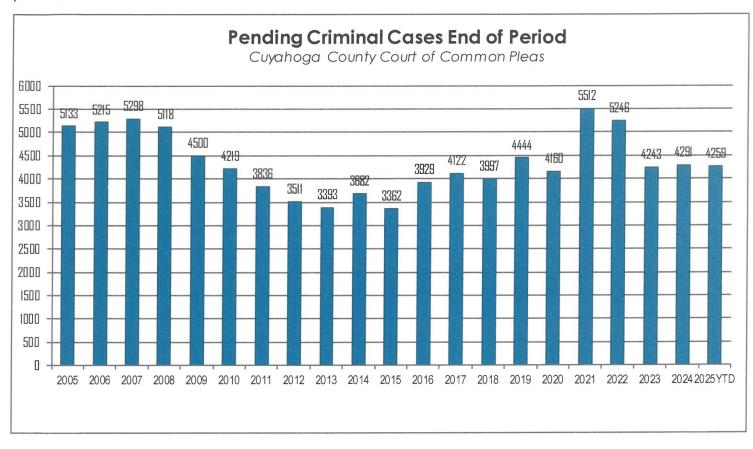
Yearly Criminal Terminations

The following chart represents cases that have been terminated by the court from 2005 – January 2025. These cases have been terminated either by trial; plea, dismissal or a defendant is unavailable for trial or sentencing.



Pending Criminal Cases End of Period

The following chart represents the total number of cases pending at the end of the reporting period from 2005 – January 2025. Pending criminal cases at the end of the period is determined by adding the total number of pending cases at the beginning of the reporting period, and all newly filed, reactivated and transferred in cases. The total number of cases terminated in the period is subtracted from the sum total pending at the beginning of the period to give the value pending at the end of the period.



Clearance Rate

The Clearance Rate is the total number of outgoing cases as a percentage of the number of incoming cases. Clearance rate measures whether the court is keeping up with its incoming caseload. If cases are not disposed in a timely manner, a backlog of cases awaiting disposition will grow. A Clearance Rate of 100% indicates that at least as many cases have been filed, reopened, or reactivated in a period have been disposed.



Arrest to Disposition Timeline

Arrest to disposition timeline is a method to measure how felony cases flow through the Cuyahoga County Criminal Justice System. By capturing how long a case takes to move from stage to stage, we can examine where problems may exist and where potential improvements in case processing can be made.

The source data was extracted from the Cuyahoga County Court of Common Pleas Case Management System. The overall population of sample data was based on cases terminated in a given month excluding cases that have gone through diversion programs. A case is defined as a defendant and all charges involved in a single incident. The period for the extracted data is from January 2025.

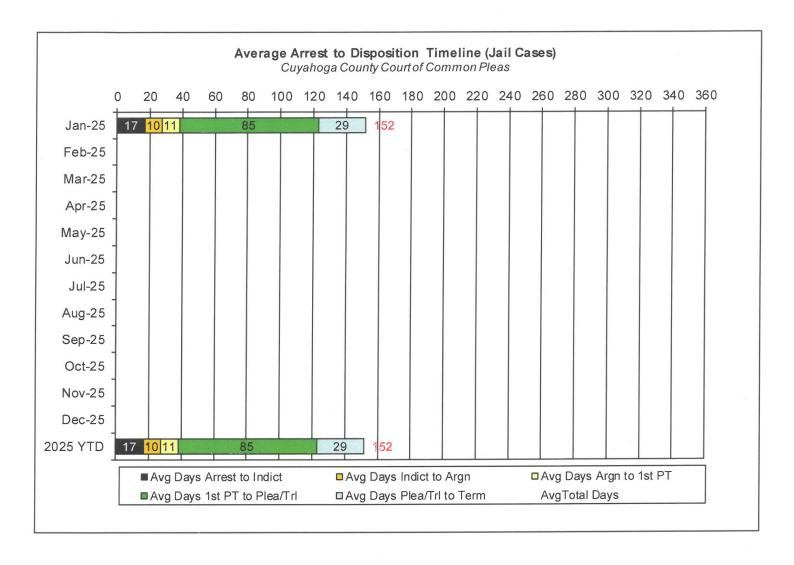
The stages examined were:

Arrest to Indictment
Indictment to Arraignment
Arraignment to 1st Pre-Trial
1st Pre-Trial to Plea/Trial
Plea/Trial to Termination

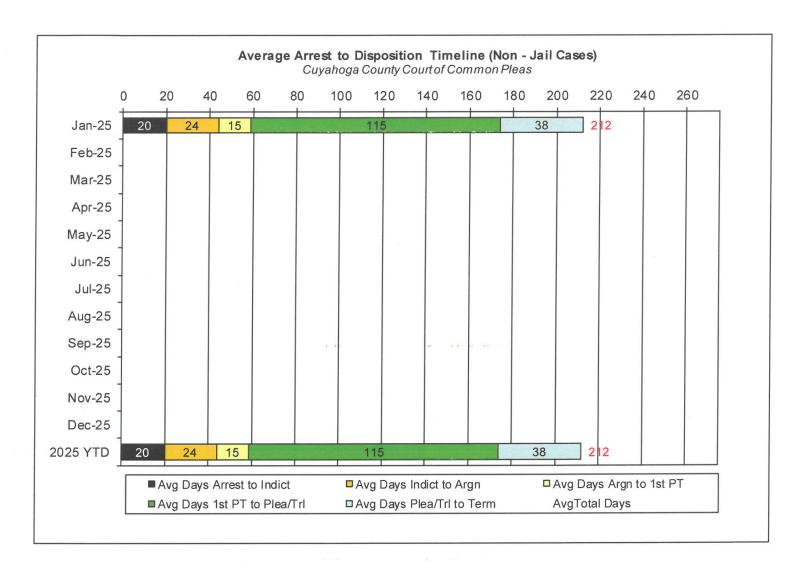
Due to the fact that each case may or may not have all of the stage date elements, a method to arrive at stage averages was applied. For a case to be included in the average for a stage there would need to be both dates for the given stage. A case would be included in the Arrest to Indictment stage if both arrest date and indictment date were available. This method was applied to each of the five stages. Next we calculated the total number of cases that met the date criteria for each of the ranges and also the total number of days between each date. To arrive at an average, the total number of days for each case in each range was calculated and divided by the total number of cases that met the date criteria. If a case had a time period or periods where the defendant was capiased or referred to the Psych Clinic, that amount of time was subtracted from the appropriate range. For re-indicted cases, the original arrest date is used.

The following three charts are for Jail, Non-Jail and combined Jail and Non-Jail cases. Jail and Non-Jail cases are defined by the posting of bond prior to plea or trial.

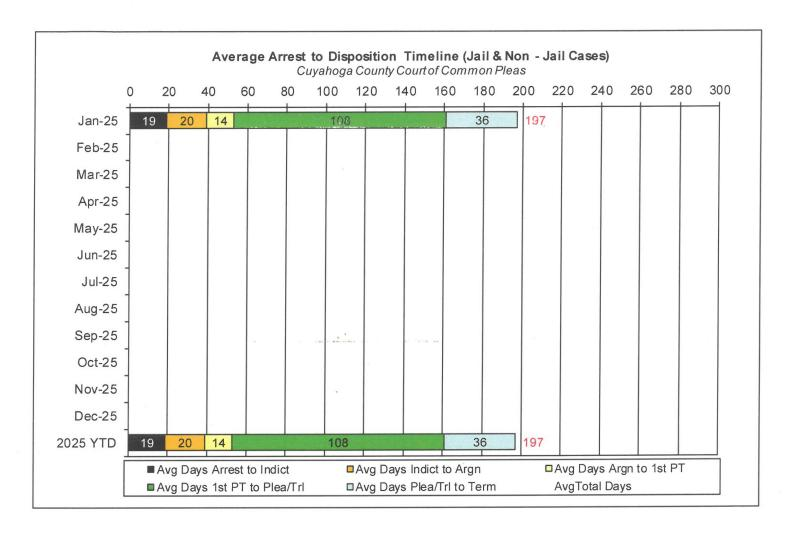
Average Arrest to Disposition Timeline (Jail Cases)



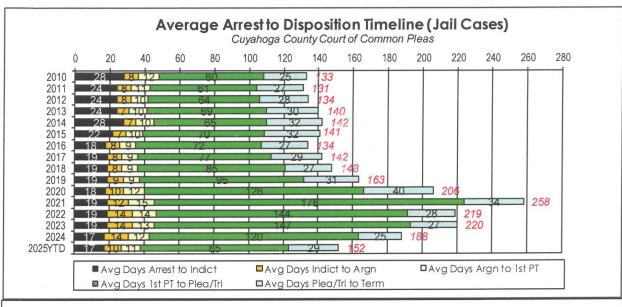
Average Arrest to Disposition Timeline (Non-Jail Cases)

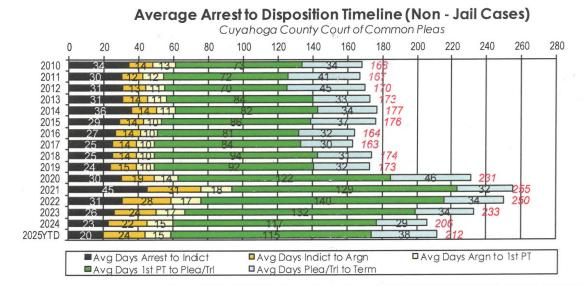


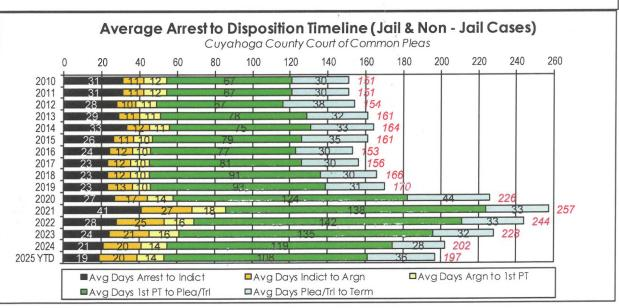
Average Arrest to Disposition Timeline (Jail and Non-Jail Cases)



Yearly Average Arrest to Disposition Timeline

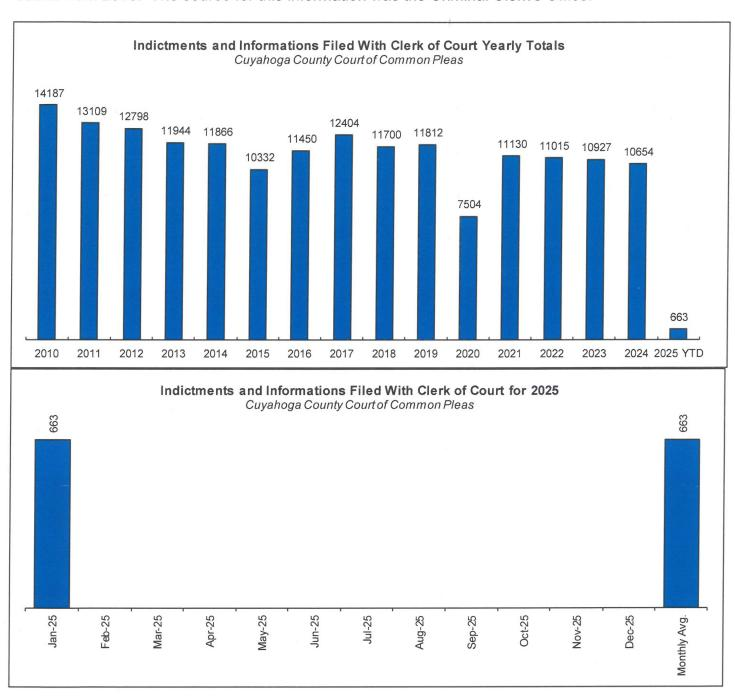






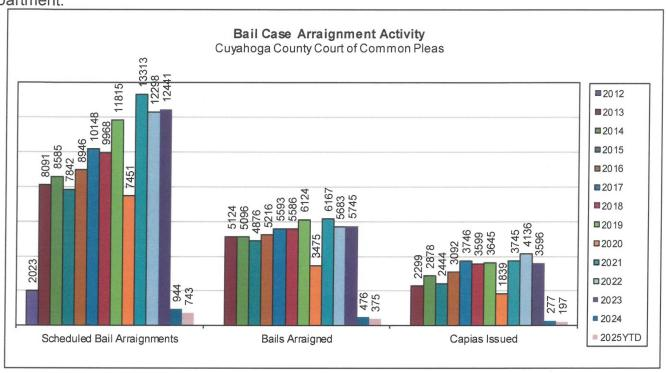
Indictments and Informations Filed With the Clerk of Courts

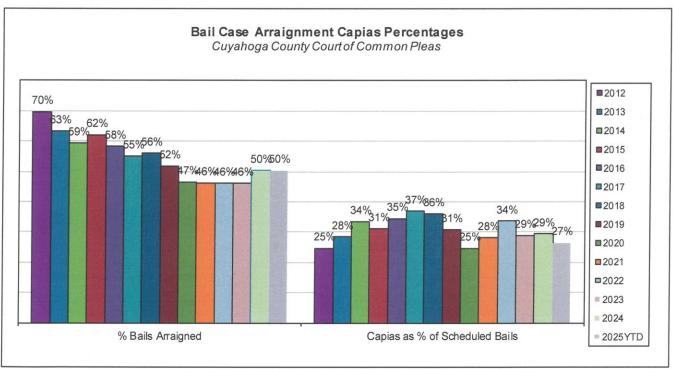
The following charts are reflective of Indictments and Informations filed with the Criminal Clerk of Courts from 2010. The source for this information was the Criminal Clerk's Office.



Bail Case Arraignment Activity

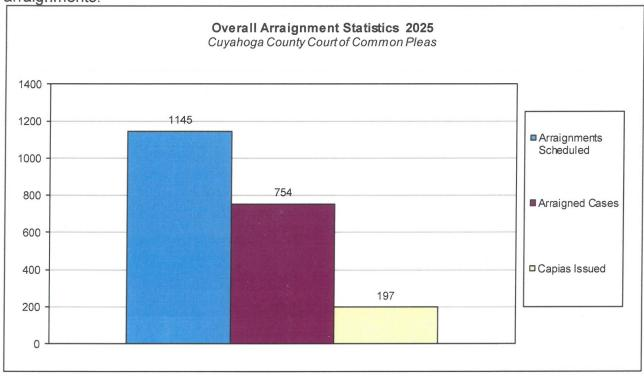
The following charts are reflective of arraignment activity where the defendant was not incarcerated at the time of arraignment. The source for this information was the Criminal Records Department.

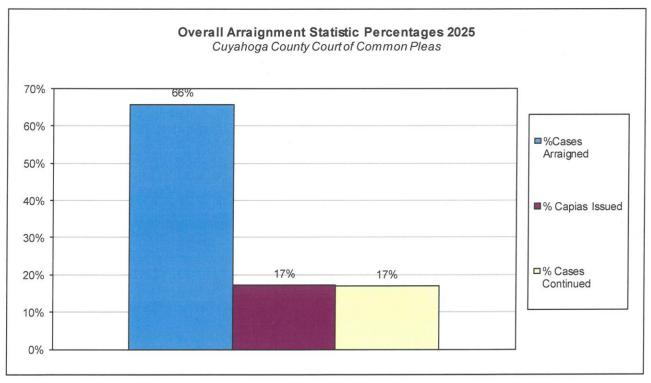




Overall Arraignment Statistics

The arraignment statistics were provided by the Criminal Records Department. They are provided to give a representation of arraignment activity in the Court in 2025. These statistics include jail and non – jail arraignments.



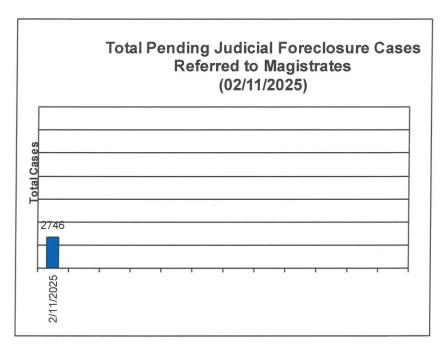


Judicial Foreclosure Statistics₁

¹ For clarification purposes, Foreclosure cases in this report are identified as Judicial Foreclosure filings (filing codes 1460 (Foreclosure Marsh. Of Lien), 1465(Tax Lien), 1466 (Tax Certificate), 1470 (Quiet Title), and 1480 (Partition)). These cases are different from Board of Revision Foreclosures, which are not reported here.

Total Pending Judicial Foreclosure Cases Referred to Magistrates

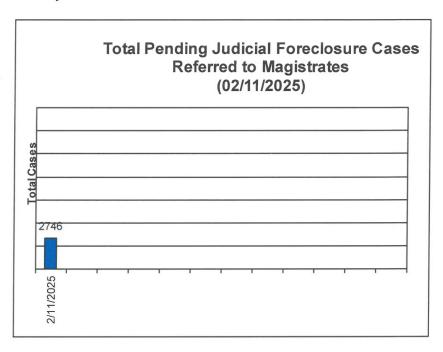
The following chart is a display of the total number of pending Judicial Foreclosure cases referred to the Magistrates on specific dates. The table below shows the number of these cases pending from each year since 2012.



	As of:	2/11/2025					*		
Year			10						
2015		1							
2016		0							
2017		1		3					
2018		4							
2019		4							
2020		2							
2021		6							
2022		13							
2023		99							
2024		2013							
2025		603							
Total		2746							

Total Pending Tax Lien & Certificate Cases Referred to Magistrates

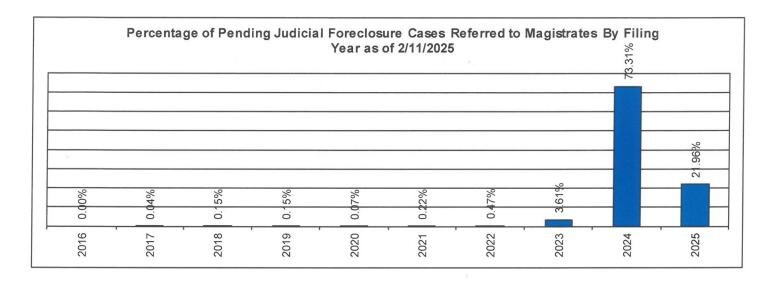
The following chart is a display of the number of pending tax Judicial Foreclosure cases referred to the Magistrates on specific dates. The table below shows the number of pending tax Judicial Foreclosure cases in each year since 2010.



	As of:	2/11/2025	5				÷		
Year									
2015		1							
2016		0							
2017		1							
2018		4							
2019		4							
2020		2							
2021		6		-					
2022		13							
2023		99							
2024		2013							
2025		603							
Total		2746							

Percentage of Pending Judicial Foreclosure Cases By Filing Year


The following chart is a representation of the total number of pending Judicial Foreclosure cases by filing year expressed as a percentage on a specific date. The table below is the supporting data for this chart.

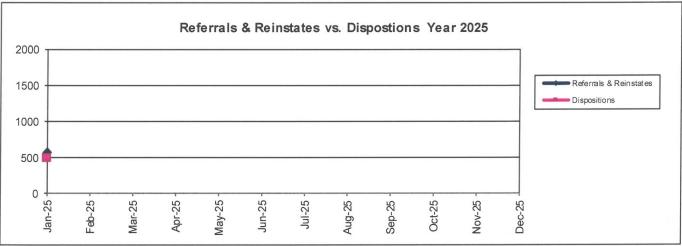


	As of:	2/11/2025	% of Total
Year			
2015		1	0.04%
2016		0	0.00%
2017		1	0.04%
2018		4	0.15%
2019		4	0.15%
2020		2	0.07%
2021		6	0.22%
2022		13	0.47%
2023		99	3.61%
2024		2013	73.31%
2025	*	603	21.96%
Total		2746	100.00%

Judicial Foreclosure Clearance Rate Year 2025

The Clearance Rate is the number of outgoing cases as a percentage of the number of incoming cases. Clearance rate measures whether the court is keeping up with its incoming caseload. If cases are not disposed in a timely manner, a backlog of cases awaiting disposition will grow. A Clearance Rate of 100% indicates that at least as many cases as have been filed, reopened, or reactivated in a period have been disposed.

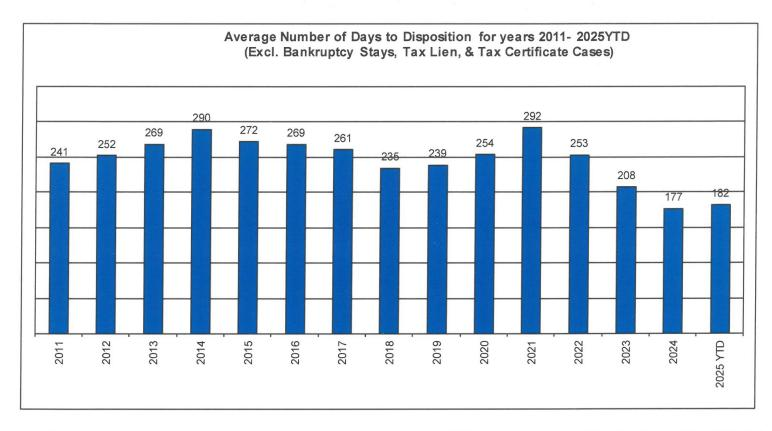





	Referrals & Reinstates	Dispositions	Clearance Rate
Jan-25	564	492	87%
Feb-25			
Mar-25			-
Apr-25			
May-25			
Jun-25			
Jul-25			
Aug-25			
Sep-25			
Oct-25			
Nov-25			
Dec-25			
Avg	564	492	87%
Total	564	492	

Avg. Number of Days to Disp. (Excl. Bank. Stays & Tax Lien & Tax Cert.)

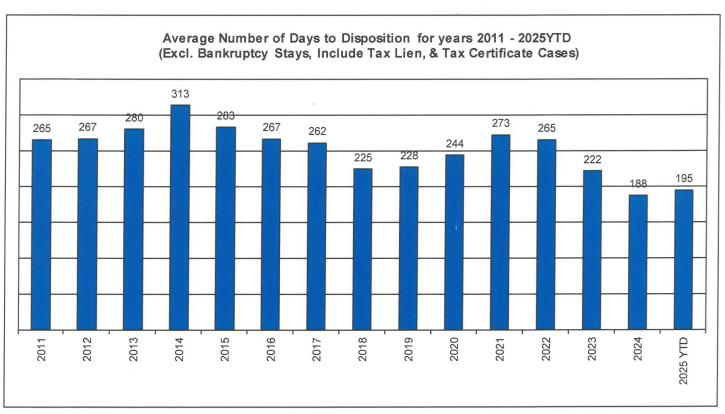
The average number of days to disposition is the number of days from filing to a final disposition entry being filed with the Clerk of Court. The data sample is based on all judicial foreclosure cases terminated by decree or dismissal (cases terminated by bankruptcy are not included) in a month. Each case is examined to determine the number of days between filing and termination with the periods that a case may have been in bankruptcy subtracted. Adding the total days of all of the cases minus bankruptcy periods and dividing by the total number of cases calculates the average. In the following chart, tax judicial foreclosure cases are excluded.

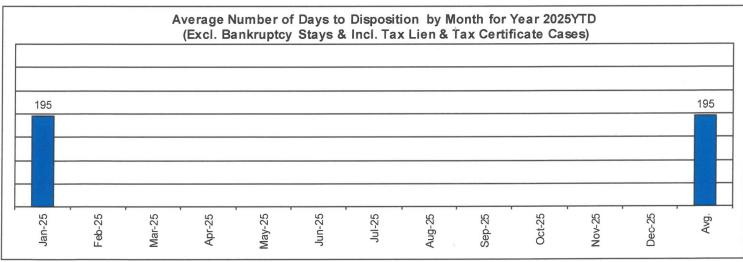




Avg. Number of Days to Disp. (Excl. Bank. Stays & Incl. Tax Lien & Tax Cert.)

The average number of days to disposition is the number of days from filing to a final disposition entry being filed with the Clerk of Court. The data sample is based on all Judicial Foreclosure cases terminated by decree or dismissal (cases terminated by bankruptcy are not included) in a month. Each case is examined to determine the number of days between filing and termination with the periods that a case may have been in bankruptcy subtracted. Adding the total days of all of the cases minus bankruptcy periods and dividing by the total number of cases calculates the average. In the following chart, all types of Judicial Foreclosure cases are included.

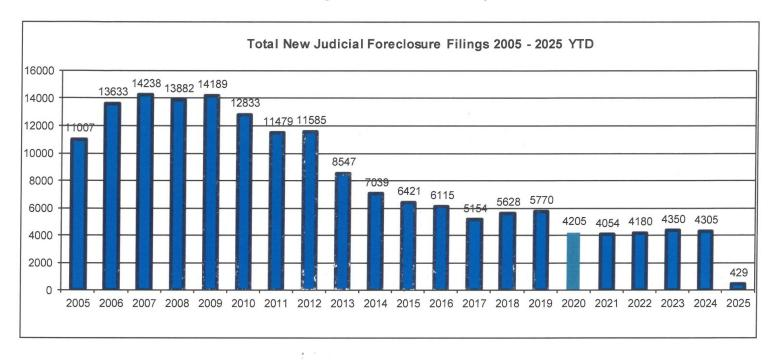




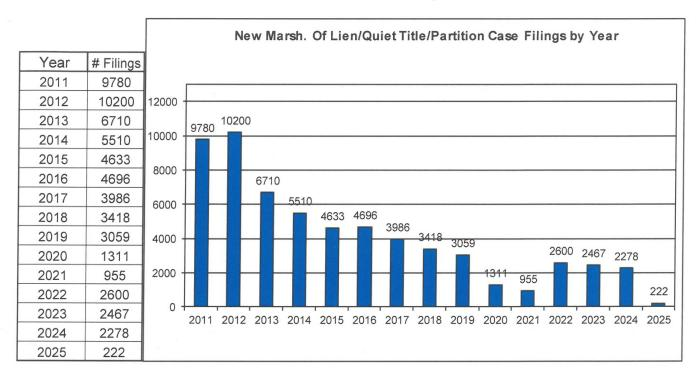
Total New Judicial Foreclosure Filings

The following charts are provided as a historical view of new judicial foreclosure filings.

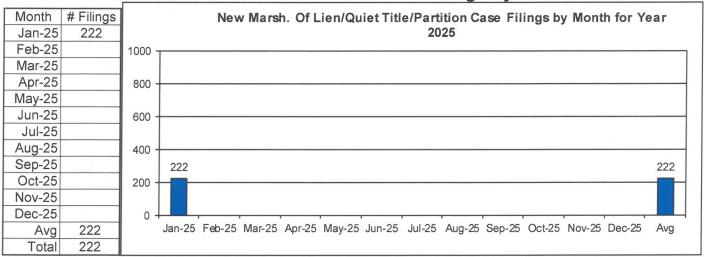
- 1. Total New Judicial Foreclosure Filings from 2005 2025 by year
- 2. Total New Marsh of Lien/Quiet Title/Partition Filings from 2011 2025 by month
- 3. Total New Tax Lien & Tax Certificate Filings for 2011 2025 by month
- 4. Total New Judicial Foreclosure Filings from 2011 2025 by month



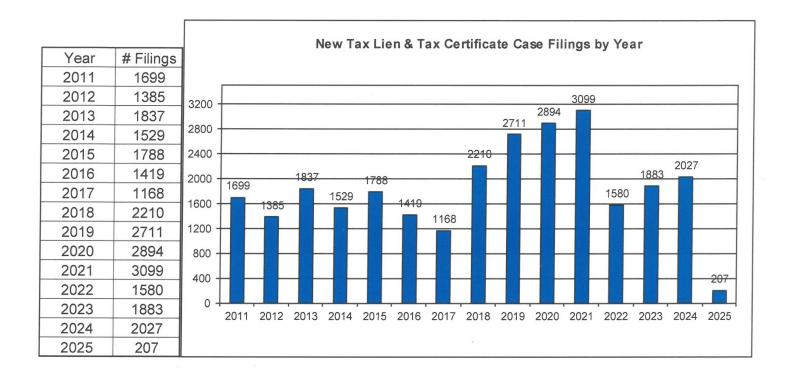
New Marsh of Lien/Quiet Title/Partition Case Filings for Years 2011 - 2025 YTD




New Marsh of Lien/Quiet Title/Partition Case Filings by month for 2025 YTD



New Tax Lien & Certificate Filings for Years 2011 - 2025 YTD

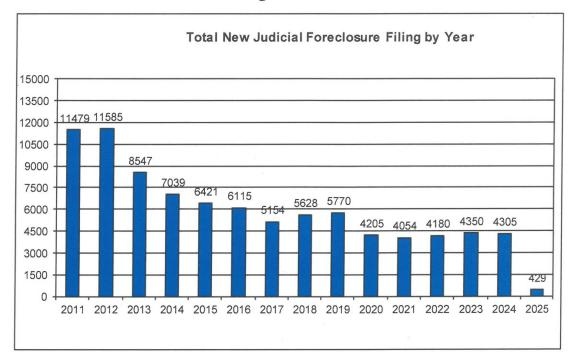


New Tax Lien & Certificate Filings by Month for Year 2025 YTD

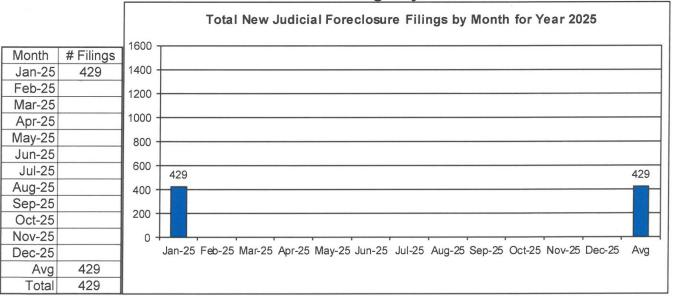


Total New Judicial Foreclosure Filings Years 2011 – 2025 YTD

Year	# Filings
2011	11479
2012	11585
2013	8547
2014	7039
2015	6421
2016	6115
2017	5154
2018	5628
2019	5770
2020	4205
2021	4054
2022	4180
2023	4350
2024	4305
2025YTD	429



Total New Judicial Foreclosure Filings by Month for Year 2025 YTD



Magistrate's Monthly Reports

The Magistrates' Monthly Report consists of 5 reports. Below is a description of each.

Magistrate's Monthly Supplemental Journal Entry Report (R415)

Retrieves total number of supplemental entries and Decrees of Confirmation of Sheriff's sale created during a specific period. A supplemental entry is any journal created by a magistrate, which does not close out a case. For example, any magistrate's order (MG) setting a hearing, any journal entry (JE) ruling on a motion, journals confirming Sheriff's sales, etc.).

Magistrate's Full Disposition Count by Magistrate Report (R413)

Retrieves total number of cases disposed of during a specific period. The dispositions are grouped by Magistrate and then broken down by the type of disposition (i. e. Default, Dismissed with Prejudice, Dismissed without Prejudice, etc.) This report can be printed three different ways. Including tax cases (Full Dispositions), excluding tax cases (Non-Tax Dispositions), and Tax cases only (Tax Dispositions).

Magistrate's Monthly Cases Referred/Reinstated Report (R418)

Retrieves newly filed cases referred to the Magistrates Dept. and cases previously disposed by the Magistrates Dept. that are reinstated and re-referred to the magistrates. The cases are separated by Tax (filing code 1465; Tax Judicial Foreclosure & 1466; Tax Certificate Judicial Foreclosure) and Non-Tax (1460; Judicial Foreclosure Marsh. Of Lien, 1480; Partition, 1470; Quiet Title, misc. (i. e. 1391; Contract Other, etc.).

Magistrate's Monthly Hearing Totals Report (R3146)

Retrieves total number of hearings held during one month. The hearings are grouped by Magistrate and then broken down by what type hearing was held (i. e. Default, Pretrial, etc.).

Magistrate's Monthly Case Load Report (R3147)

Retrieves individual caseload totals for individual magistrates during a specific period. The cases are grouped by magistrate and then broken down by case type (i. e. tax judicial foreclosure, tax certificate judicial foreclosure and non-tax judicial foreclosure).

Magistrate's New Referrals/Assignments (R429)

Retrieves All cases referred to the Magistrate's Department. The cases are grouped by Magistrate and broken down into categories of CSPO (Filing Code 1491 Stalking Civil Protection Orders), Tax (1465; Tax Judicial Foreclosure & 1466; Tax Certificate Judicial Foreclosure), Non Tax (1460; Judicial Foreclosure Marsh. Of Lien, 1480; Partition, 1470; Quiet Title, misc. (i.e. 1391; Contract Other, etc.)).

DATE: 02/11/2025 TIME: 8:06 AM OFFICE OF THE MAGISTRATES
MAGISTRATE'S MONTHLY SUPPLEMENTALS BY CASE
REPORTING PERIOD: JANUARY 2025

PAGE: 1 CMSR415D

SUPPLEMENTALS		
AUGUSTYN		149
BUCHA		205
DAY		273
DYKE		162
GOZELANCZYK		262
HEGYES		182
JACKSON		223
JACKSON		180
KLEIN		109
LUCAS		225
LUNSFORD		329
UNACCOUNTED	FOR	0
	TOTAL	2299
CONFIRMATIONS		
	TOTAL	2

OFFICE OF THE MA

Full Disposition Countreporting Period: From te

1/31/2025

PAGE: 1 CMSR413

MagID	Dispose Type	Tax Cert.	Tax Treas.	Total
KCA MAG'S 1	Bank Def Dism Ref. Vacate Court Trial Other	0 0 0 0 0 0	0 0 2 0 0 9	0 6 8 0 3 10 27
SMB MAG'S T	Bank Def Dism Ref. Vacate Court Trial Other	0 0 0 0 0 0	0 0 0 0 0 0 11 11	0 6 10 0 1 17 <u>34</u>
CD MAG'S T	Bank Def Dism Ref. Vacate Court Trial Other	0 0 0 0 0 0	0 0 3 0 0 22 25	0 10 17 0 0 33 <u>60</u>
JTD MAG'S T	Bank Def Dism Ref. Vacate Court Trial Other	0 0 0 0 0 0	0 0 4 0 0 15 19	0 1 14 0 0 26 41
BSG MAG'S TO	Bank Def Dism Ref. Vacate Court Trial Other	0 0 0 0 0	0 0 7 0 0 0 25 32	0 9 31 0 0 31 <u>71</u>
DKH <u>MAG'S T</u> e	Bank Def Dism Ref. Vacate Court Trial Other	0 0 0 0 0 0	0 0 1 0 0 11 12	0 19 17 0 5 14 55
ARJ MAG'S TO	Bank Def Dism Ref. Vacate Court Trial Other	0 0 0 0 0 0	0 0 3 0 0 10 13	0 4 29 0 0 20 53
JLJ PROWARE 1997 - 2025	Bank Def Dism	0 0 0	0 0 5	3 6 16

DATE: 02/11/2025

TIME: 8:09 AM

nt b	y N	Mag	gist TO	ra
		rees Defa Oth Cou missa	er rt Tr	ial
	Ban	kruj	ptcy	
	Ref.	Vac	ated	
	Gra	nd T	otal	

OFFICE OF THE MAGISTRATES Full Disposition Count by Magistrate REPORTING PERIOD: FROM 01/01/2025 TO 01/31/2025

PAGE: 2 CMSR413

Mag	ID Dispose Type	Tax Cert.	Tax Treas.	Total
	Ref. Vacate	0	0	0
	Court Trial	0	0	3
	Other	0	8	13
MAC	G'S TOTAL	0	13	<u>41</u>
MK				
	Bank	0	0	3
	Def	0	0	4
	Dism	0	1	9
	Ref. Vacate	0	0	0
	Court Trial	0	0	3
	Other	0	11	14
MAC	G'S TOTAL	0	12	<u>33</u>
PL				
	Bank	0	0	1
	Def	0	1	2
	Dism	0	4	17
	Ref. Vacate	0	0	0
	Court Trial	0	0	4
	Other	0	0	3
MAC	G'S TOTAL	0	5	<u>27</u>
GL				
	Bank	0	0	0
	Def	0	1	8
	Dism	0	4	22
	Ref. Vacate	0	0	0
	Court Trial	0	0	2
122-270	Other	0	13	18
MAG	'S TOTAL	0	18	<u>50</u>

DATE: 02/11/2025

TIME: 8:09 AM

DATE: 02/11/2025 **TIME:** 08:09 AM

OFFICE OF THE MAGISTRATES
MAGISTRATE'S MONTHLY REF/REIN CASES
FROM 01/01/2025 TO 01/31/2025

CMSR418

MAGISTRATE			NEW REFE				REINSTA		
		Tax Treas.	Tax Cert.	Non-Tax	Total	Tax Treas.	Tax Cert.	Non-Tax	Total
AUGUSTYN/KEVIN/C		17	0	14	31	0	0	3	3
BUCHA/STEPHEN/M		8	0	26	34	0	0	7	7
DAY/CHRISTOPHER/		23	0	28	51	0	0	3	3
DYKE/JOHN/T		16	0	33	49	0	0	0	0
GOZELANCZYK/BRIAN/S		26	0	33	59	1	0	7	8
HEGYES/DEAN/K		14	0	30	44	0	0	1	1
JACKSON/AMY/R		20	0	35	55	1	0	4	5
JACKSON/JIM/L		24	0	31	55	1	0	2	3
KLEIN/MONICA/		11	0	23	34	0	0	1	1
LUCAS/PAUL/		21	0	40	61	0	0	4	4
LUNSFORD/GINA/		24	0	26	50	1	0	5	6
TOTAL		204	0	319	523	4	0	37	41
COMBINED TOTAL	564								

OFFICE OF THE MAGISTRATES MAG MONTHLY HEARING TOTALS Reporting Period: January 2025

DATE: 02/11/2025 TIME: 08:10 AM PAGE: 1 CMSR3146

		Monthly Hearing Total	524	
AUGUSTYN				
Default Hearings	0			
Tax Hearings	0			
Pretrials	44			
TOTAL:	44			
BUCHA				
Default Hearings	0			
Tax Hearings	0			
Pretrials	45			
TOTAL:	45			
DAY				
Default Hearings	0			
Tax Hearings	ĭ			
Pretrials	40			
TOTAL:	41			
TOTAL.	41			
DYKE				
Default Hearings	4			
Tax Hearings	18			
Pretrials	15			
TOTAL:	37			
GOZELANCZYK				
Default Hearings	2			
Tax Hearings	0			
Pretrials	55			
TOTAL:	57			
HEGYES				
Default Hearings	0			
Tax Hearings	0			
Pretrials	36			
TOTAL:	36			
JACKSON	17			
Default Hearings	16 23			
Tax Hearings Pretrials	15			
TOTAL:	54			
JACKSON				
Default Hearings	13			
Tax Hearings	23			
Pretrials	12			
TOTAL:	48			
KLEIN				
Default Hearings	0			
Tax Hearings	0			
Pretrials	46			
TOTAL:	46			
LUCAS				
Default Hearings	0			
Tax Hearings	0			
Pretrials	63			
11001015				

OFFICE OF THE MAGISTRATES MAG MONTHLY HEARING TOTALS
Reporting Period: January 2025 DATE: 02/11/2025 TIME: 08:10 AM

PAGE: 2 CMSR3146

TOTAL:	63
LUNSFORD	
Default Hearings	0
Tax Hearings	0
Pretrials	53
TOTAL:	53

DATE: 02/11/2025 TIME: 8:10 AM Office of the Magistrates Magistrate's Monthly Case Load MONTH: JANUARY 2025

PAGE: 1 CMSR3147

Magistrate Name	ľ	Non Tax Total	Tax Cert.	Tax Treas.	Total Tax	CSPO	Total Cases
AUGUSTYN		69	2	65	67	10	146
BUCHA		73	0	65	65	11	149
DYKE		100	0	99	99	3	202
DAY		109	0	106	106	10	225
LUNSFORD		101	0	131	131	10	242
KLEIN		127	0	115	115	17	259
JACKSON J L		133	0	133	133	10	276
JACKSON A R		150	0	146	146	14	310
GOZELANCZYK		152	1	135	136	23	311
LUCAS		135	0	166	166	22	323
HEGYES		154	1	160	161	39	354
	-				·	(* 	
	Totals:	1303	4	1321	1325	169	2797

DATE: 02/11/2025 **TIME:** 8:20 AM

OFFICE OF THE MAGISTRATES MAGISTRATE'S NEW REFERRALS / ASSIGNMENTS FROM 01/01/2025 TO 01/31/2025

CMSR429 PAGE: 1

MAGISTRATE			NEW REFERRALS		
	CSPO	Tax Cert.	Tax Treas.	Non Tax	Total
AUGUSTYN/KEVIN/C	4	0	17	14	31
BUCHA/STEPHEN/M	8	0	8	26	34
DAY/CHRISTOPHER/	7	0	23	28	51
DYKE/JOHN/T	7	0	16	33	49
GOZELANCZYK/BRIAN/S	9	0	26	32	58
HEGYES/DEAN/K	4	0	14	30	44
JACKSON/AMY/R	7	0	20	36	56
JACKSON/JIM/L	4	0	24	31	55
KLEIN/MONICA/	8	0	11	23	34
LUCAS/PAUL/	9	0	21	40	61
LUNSFORD/GINA/	8	0	24	26	50
<u>Total</u>	75	0	204	319	523

Report CMSR1062 - Judicial Foreclosure Statistics by Judge

Report CMSR1062 provides a list of judicial foreclosure case activity for each Judge. The report identifies how many cases were pending at the beginning of the period. The new cases filed and cases that were transferred in or reactivated are added to the number pending at the beginning of the period. It then shows the type and number of terminations for the period. The total terminations are subtracted from the total pending which provides the pending at the end of the period.

DATE: 02/11/2025 TIME: 08:03 AM Foreclosure Statistics by Judge Reporting Period: January 2025

PAGE: 1 CMSR1062

Judge						
BELL, RICHARD A Pending at Beg of Period 72		New Cases Filed	Cases Tra	nnsferred In / Reacti	vated	Tota 86
Terminations Bankruptcy 0	Default 2	RefVacated	Court Trial	Dismiss 2	Other 6	Total
				Total Pending at	End of Period	76
CALABRESE, DEENA R Pending at Beg of Period 90 Terminations		New Cases Filed	Cases Tra	insferred In / Reactive	vated	Total 108
Bankruptcy 2	Default 1	RefVacated 0	Court Trial 0	Dismiss 5	Other 5	Total 13
				Total Pending at	End of Period	95
CLANCY, MAUREEN Pending at Beg of Period 69 Terminations		New Cases Filed 12	Cases Tra	nsferred In / Reactiv 0	vated	Total 81
Bankruptcy 0	Default 3	RefVacated 0	Court Trial 0	Dismiss 4	Other 3	Total 10
				Total Pending at I	End of Period	71
COLLIER-WILLIAMS, CASSANDRA Pending at Beg of Period 72		New Cases Filed	Cases Trai	nsferred In / Reactiv	rated	Total 84
Terminations Bankruptcy 0	Default 2	RefVacated 0	Court Trial	Dismiss 6	Other 3	Total 11
				Total Pending at I	End of Period	73
CORRIGAN, PETER J Pending at Beg of Period 51		New Cases Filed 4	Cases Tran	nsferred In / Reactiv	ated	Total 56
Terminations Bankruptcy 0	Default 1	RefVacated 0	Court Trial 0	Dismiss 1	Other 9	Total
				Total Pending at F	End of Period	45
FUERST, NANCY A Pending at Beg of Period 79	(9)	New Cases Filed	Cases Trar	nsferred In / Reactive	ated	Total 92
Terminations Bankruptcy 0	Default 1	RefVacated 0	Court Trial 0	Dismiss 2	Other 4	Total 7
				Total Pending at E	and of Period	85
GALL, STEVEN E Pending at Beg of Period 60		New Cases Filed	Cases Tran	nsferred In / Reactive 3	ated	Total 78
Terminations Bankruptcy 0	Default 3	RefVacated 0	Court Trial	Dismiss 4	Other 6	Total
				Total Pending at E	nd of Period	65

GALLAGHER, HOLLIE L

DATE: 02/11/2025 TIME: 08:03 AM Foreclosure Statistics by Judge Reporting Period: January 2025

PAGE: 2 CMSR1062

Judge							
	g at Beg of Period 70		New Cases Filed	Cases Tra	nsferred In / Reactiv 0	vated	Total 81
Terminations	Bankruptcy 0	Default 1	RefVacated 0	Court Trial 0	Dismiss 7	Other 11	Total 19
			*		Total Pending at I	End of Period	62
GALLAGHER, KELLY Pending Terminations	ANN at Beg of Period 90		New Cases Filed 16	Cases Tra	nsferred In / Reactiv 5	ated	Total 111
reminations	Bankruptcy 0	Default 5	RefVacated 0	Court Trial 0	Dismiss 10	Other 7	Total 22
					Total Pending at F	End of Period	89
GALLAGHER, SHANN Pending Terminations	ION M at Beg of Period 75		New Cases Filed 18	Cases Trai	nsferred In / Reactiv 4	ated	Total 97
Tommanons	Bankruptcy 0	Default 5	RefVacated 0	Court Trial 0	Dismiss 4	Other 5	Total 14
					Total Pending at E	and of Period	83
	at Beg of Period]	New Cases Filed	Cases Tran	nsferred In / Reactive	ated	Total 77
Terminations	Bankruptcy 0	Default 0	RefVacated 0	Court Trial 0	Dismiss 1	Other 75	Total 76
					Total Pending at E	nd of Period	1
	at Beg of Period 86	1	New Cases Filed	Cases Tran	nsferred In / Reactive 2	nted	Total 101
Terminations	Bankruptcy 1	Default 2	RefVacated 0	Court Trial	Dismiss 1	Other 7	Total 11
					Total Pending at E	nd of Period	90
	at Beg of Period 80	1	New Cases Filed	Cases Tran	sferred In / Reactive	ited	Total 99
Terminations	Bankruptcy 0	Default 1	RefVacated 0	Court Trial 0	Dismiss 6	Other 10	Total 17
					Total Pending at En	nd of Period	82
	at Beg of Period	Ν	New Cases Filed	Cases Tran	sferred In / Reactiva 100	ted	Total 109
Terminations	Bankruptcy 0	Default 2	RefVacated 0	Court Trial	Dismiss	Other 1	Total 4
					Total Pending at Er	nd of Period	105

DATE: 02/11/2025 TIME: 08:03 AM Foreclosure Statistics by Judge Reporting Period: January 2025

PAGE: 3 CMSR1062

Judge						
Pending at Beg of Perior		New Cases Filed	Cases Tra	nnsferred In / Reactiv	vated	Total 112
Terminations Bankrupte	y Default	RefVacated 0	Court Trial 0	Dismiss 7	Other 17	Total 25
				Total Pending at	End of Period	87
KRIVOSH, KIRA Pending at Beg of Period		New Cases Filed	Cases Tra	nsferred In / Reactiv	vated	Total 101
Terminations Bankruptcy		RefVacated 0	Court Trial 0	Dismiss 5	Other 6	Total 13
				Total Pending at 1	End of Period	88
MATIA, DAVID T Pending at Beg of Period 105 Terminations		New Cases Filed 9	Cases Tra	nsferred In / Reactiv 0	vated	Total 114
Bankruptcy		RefVacated 0	Court Trial	Dismiss 3	Other 4	Total 17
				Total Pending at I	End of Period	97
MAZZONE, CARL J Pending at Beg of Period 0		New Cases Filed	Cases Trai	nsferred In / Reactiv 75	rated	Total 86
Terminations Bankruptcy 1		RefVacated 0	Court Trial	Dismiss 4	Other 3	Total 8
				Total Pending at E	End of Period	78
MCCORMICK, TIMOTHY Pending at Beg of Period 62		New Cases Filed	Cases Tran	nsferred In / Reactive	ated	Total 74
Terminations Bankruptcy 0		RefVacated 0	Court Trial 0	Dismiss 4	Other 1	Total 7
				Total Pending at E	End of Period	67
MCGINTY, WILLIAM T Pending at Beg of Period 76		New Cases Filed 0	Cases Trar	nsferred In / Reactive	ated	Total 76
Terminations Bankruptcy 0		RefVacated 0	Court Trial	Dismiss 1	Other 75	Total 76
				Total Pending at E	and of Period	0
MIDAY, SHERRIE Pending at Beg of Period 88		New Cases Filed	Cases Tran	nsferred In / Reactive 2	ated	Total 104
Terminations Bankruptcy 2	Default 5	RefVacated 0	Court Trial	Dismiss 4	Other 6	Total 17
				Total Pending at E	nd of Period	87

MOONEY, BRIAN

DATE: 02/11/2025 TIME: 08:03 AM Foreclosure Statistics by Judge Reporting Period: January 2025

PAGE: 4 CMSR1062

Judge						
Pending at Beg of Perior		New Cases Filed 10	Cases Tra	ansferred In / Reactiv	vated	Total 104
Terminations Bankrupte	Default 1	RefVacated 0	Court Trial 0	Dismiss 5	Other 0	Total 7
				Total Pending at	End of Period	97
MOORE, LAUREN C Pending at Beg of Period		New Cases Filed	Cases Tra	nsferred In / Reactiv	vated	Total 78
Terminations Bankruptcy		RefVacated 0	Court Trial 0	Dismiss 4	Other 7	Total
		*		Total Pending at I	End of Period	67
MURPHY, MOLLIE ANN Pending at Beg of Period O Terminations		New Cases Filed 14	Cases Tra	nsferred In / Reactiv 75	rated	Total 89
Bankruptcy 0		RefVacated 0	Court Trial 0	Dismiss 5	Other 0	Total 5
				Total Pending at I	End of Period	84
O'DONNELL, JENNIFER Pending at Beg of Period 84		New Cases Filed	Cases Trai	nsferred In / Reactiv	ated	Total 98
Terminations Bankruptcy 0		RefVacated 0	Court Trial 0	Dismiss 1	Other 9	Total 15
		,		Total Pending at E	End of Period	83
D'DONNELL, JOHN P Pending at Beg of Period 54		New Cases Filed 10	Cases Tran	nsferred In / Reactive	ated	Total 65
Terminations Bankruptcy 0	Default 2	RefVacated 0	Court Trial	Dismiss 3	Other 11	Total 16
				Total Pending at E	and of Period	49
RUSSO, JOHN J Pending at Beg of Period 53		New Cases Filed 8	Cases Tran	nsferred In / Reactive 6	ated	Total 67
Terminations Bankruptcy 0	Default 1	RefVacated 0	Court Trial 0	Dismiss 2	Other 10	Total 13
				Total Pending at E	and of Period	54
USSO, NANCY MARGARET Pending at Beg of Period 59		New Cases Filed 16	Cases Tran	nsferred In / Reactiva	ated	Total 76
Terminations Bankruptcy 0	Default 0	RefVacated 0	Court Trial	Dismiss 5	Other 3	Total 8
				Total Pending at E	nd of Period	68

DATE: 02/11/2025 TIME: 08:03 AM Foreclosure Statistics by Judge Reporting Period: January 2025

PAGE: 5 CMSR1062

Judge							
	at Beg of Period 76		New Cases Filed 16	Cases Tra	nsferred In / Reactiv	vated	Total 95
Terminations	Bankruptcy 0	Default 4	RefVacated 0	Court Trial 0	Dismiss 3	Other 8	Total
					Total Pending at 1	End of Period	80
	TRICKLAND at Beg of Period 101	1	New Cases Filed 4	Cases Trai	nsferred In / Reactiv 0	vated	Total 105
Terminations	Bankruptcy 0	Default 0	RefVacated 0	Court Trial 0	Dismiss 5	Other 100	Total 105
					Total Pending at I	End of Period	0
SANTOLI, ANDREW J. Pending Terminations	at Beg of Period 79	ĭ	New Cases Filed	Cases Trai	nsferred In / Reactiv 0	ated	Total 90
	Bankruptcy 0	Default 2	RefVacated 0	Court Trial 0	Dismiss 2	Other 3	Total 7
					Total Pending at E	End of Period	83
	IAEL P at Beg of Period 69	1	New Cases Filed	Cases Tran	nsferred In / Reactive 2	ated	Total 84
Terminations	Bankruptcy 0	Default 4	RefVacated 0	Court Trial	Dismiss 3	Other 9	Total 16
					Total Pending at E	and of Period	68
	J at Beg of Period 40	N	lew Cases Filed	Cases Tran	sferred In / Reactive	ated	Total 49
Terminations	Bankruptcy 0	Default 1	RefVacated 0	Court Trial	Dismiss 1	Other 3	Total 5
					Total Pending at E	nd of Period	44
	at Beg of Period	N	ew Cases Filed	Cases Tran	sferred In / Reactive	nted	Total 93
Terminations	Bankruptcy 0	Default 2	RefVacated 0	Court Trial	Dismiss 7	Other 8	Total 17
					Total Pending at E	nd of Period	76
	at Beg of Period 80	N	ew Cases Filed	Cases Trans	sferred In / Reactiva 0	uted	Total 81
Terminations	Bankruptcy 0	Default 1	RefVacated 0	Court Trial	Dismiss 2	Other 78	Total 81
					Total Pending at E	nd of Period	0

DATE: 02/11/2025 TIME: 08:03 AM Foreclosure Statistics by Judge Reporting Period: January 2025

PAGE: 6 CMSR1062

Judge							
	nt Beg of Period 62		New Cases Filed 0	Cases Trai	nsferred In / Reactive 0	ated	Total 62
Terminations	Bankruptcy 0	Default 0	RefVacated 0	Court Trial 0	Dismiss 1	Other 61	Total
					Total Pending at E	and of Period	0
SYNENBERG, JOAN Pending a Terminations	at Beg of Period 75		New Cases Filed	Cases Tran	nsferred In / Reactiva 2	ated	Total 88
reminations	Bankruptcy 0	Default 2	RefVacated 0	Court Trial 0	Dismiss 8	Other 7	Total 17
					Total Pending at E	nd of Period	71
TURNER, DEBORAH M Pending a Terminations	t Beg of Period 89		New Cases Filed 12	Cases Tran	nsferred In / Reactive 6	ated	Total 107
	Bankruptcy 0	Default 1	RefVacated 0	Court Trial 0	Dismiss 7	Other 3	Total 11
					Total Pending at E	nd of Period	96
VODREY, WILLIAM F. B Pending at	3. t Beg of Period 91		New Cases Filed 10	Cases Tran	asferred In / Reactiva	uted	Total 104
Terminations	Bankruptcy 0	Default 0	RefVacated 0	Court Trial 0	Dismiss 5	Other 2	Total 7
					Total Pending at En	nd of Period	97

Monthly Summary

MONTHLY SUMMARY January 2025

TDIAIC				
	787 83	W 4	W .	α
	1 14	1 4		ø.,

		AS	SSIGN	ED		JU		C	OUR	T			PEND	ING		+
NAME	PEND	CV	CR	TOT	CV	CR	TOT	CV	CR	TOT	DISP	CV	FR	CR	TOT	
Richard A. Bell	339	53	23	76	0	0	0	0	0	0	79	192	76	68	336	+ 3
Deena R. Calabrese	454	58	21	79	0	0	0	0	0	0	72	241	95	125	461	- 7
Maureen Clancy	390	50	20	70	0	0	0	0	0	0	94	198	71	97	366	+ 24
Cassandra Collier-Willia	469	58	31	89	0	0	0	1	0	1	65	285	73	135	493	- 24
Peter J. Corrigan	519	53	24	77	0	0	0	0	0	0	86	313	45	152	510	+ 9
Nancy A. Fuerst	394	55	20	75	0	0	0	0	0	0	65	237	84	83	404	- 10
Steven E. Gall	498	55	40	95	0	0	0	0	0	0	81	286	65	161	512	- 14
Hollie L. Gallagher	401	58	39	97	0	0	0	2	0	2	94	248	61	95	404	- 3
Kelly A. Gallagher	439	58	29	87	1	0	1	1	0	1	79	276	87	84	447	- 8
Shannon M. Gallagher	431	56	23	79	0	0	0	0	0	0	68	240	82	120	442	- 11
Emily Hagan	476	58	32	90	0	0	0	1	0	1	95	261	90	120	471	+ 5
Kevin J. Kelley	511	56	22	78	1	0	1	0	0	0	83	249	82	175	506	+ 5
Joy Kennedy	552	52	36	88	0	0	0	0	0	0	69	287	105	179	571	- 19
Ashley Kilbane	522	59	29	88	0	0	0	0	1	1	103	254	84	169	507	+ 15
Kira Krivosh	493	61	29	90	0	0	0	0	0	0	73	258	87	165	510	- 17
David T. Matia	462	52	16	68	0	0	0	0	0	0	67	281	97	85	463	- 1
Carl J. Mazzone	556	53	34	87	0	0	0	0	0	0	103	292	77	171	540	+ 16
Timothy McCormick	401	53	32	85	0	0	0	0	0	0	80	264	67	75	406	- 5
Sherrie Miday	479	56	29	85	0	0	0	0	0	0	90	249	86	139	474	+ 5
Brian Mooney	484	58	26	84	0	0	0	0	0	0	67	256	97	148	501	- 17
Lauren C. Moore	586	56	36	92	0	0	0	0	0	0	70	298	65	245	608	- 22
Mollie Ann Murphy	543	58	42	100	0	1	1	0	0	0	73	247	84	239	570	- 27
Jennifer O'Donnell	488	55	48	103	0	0	0	0	1	1	97	271	83	140	494	- 6
John P. O'Donnell	405	54	36	90	0	0	0	1	0	1	100	231	49	115	395	+ 10
John J. Russo	405	62	28	90	0	0	0	1	0	1	96	252	53	94	399	+ 6
Nancy Margaret Russo	253	59	27	86	0	0	0	1	0	1	91	123	68	57	248	+ 5
Jeffrey P. Saffold	416	61	27	88	0	0	0	0	0	0	102	242	80	80	402	+ 14
Andrew J. Santoli	456	55	31	86	0	1	1	0	1	1	78	269	81	114	464	- 8
Michael P. Shaughnessy	432	53	39	92	0	1	1	0	0	0	113	234	68	109	411	+ 21
Brendan J. Sheehan	188	27	6	33	0	0	0	0	0	0	35	121	44	21	186	+ 2
John J. Spellacy	406	55	23	78	0	0	0	0	0	0	69	258	75	82	415	- 9
Joan Synenberg	440	57	20	77	0	1	1	0	0	0	82	259	71	105	435	+ 5
Deborah M. Turner	489	57	20	77	0	0	0	0	0	0	74	254	96	142	492	- 3
William F.B. Vodrey	484	56	32	88	0	1	1	0	0	0	90	216	96	170	482	+ 2
TOTALS	15261	1877	970	2847	2	5	7	8	3	11	2783	8442	2624	4259	15325	- 64

Year to Date Summary

SUMMARY FOR THE COURT January - January 2025

		AS	SSIGNI	ED		JURY COURT						PENDING				
NAME	PEND	CV	CR	TOT	CV	CR	TOT	CV	CR	TOT	DISP	CV	FR	CR	TOT	-
Richard A. Bell	339	53	23	76	0	0	0	0	0	0	79	192	76	68	336	+ 3
Deena R. Calabrese	454	58	21	79	0	0	0	0	0	0	72	241	95	125	461	- 7
Maureen Clancy	390	50	20	70	0	0	0	0	0	0	94	198	71	97	366	+ 24
Cassandra Collier-Willia	469	58	31	89	0	0	0	1	0	1	65	285	73	135	493	- 24
Peter J. Corrigan	519	53	24	77	0	0	0	0	0	0	86	313	45	152	510	+ 9
Nancy A. Fuerst	394	55	20	75	0	0	0	0	0	0	65	237	84	83	404	- 10
Steven E. Gall	498	55	40	95	0	0	0	0	0	0	81	286	65	161	512	- 14
Hollie L. Gallagher	401	58	39	97	0	0	0	2	0	2	94	248	61	95	404	- 3
Kelly A. Gallagher	439	58	29	87	1	0	1	1	0	1	79	276	87	84	447	- 8
Shannon M. Gallagher	431	56	23	79	0	0	0	0	0	0	68	240	82	120	442	- 11
Emily Hagan	476	58	32	90	0	0	0	1	0	1	95	261	90	120	471	+ 5
Kevin J. Kelley	511	56	22	78	1	0	1	0	0	0	83	249	82	175	506	+ 5
Joy Kennedy	552	52	36	88	0	0	0	0	0	0	69	287	105	179	571	- 19
Ashley Kilbane	522	59	29	88	0	0	0	0	1	1	103	254	84	169	507	+ 15
Kira Krivosh	493	61	29	90	0	0	0	0	0	0	73	258	87	165	510	- 17
David T. Matia	462	52	16	68	0	0	0	0	0	0	67	281	97	85	463	- 1
Carl J. Mazzone	556	53	34	87	0	0	0	0	0	0	103	292	77	171	540	+ 16
Timothy McCormick	401	53	32	85	0	0	0	0	0	0	80	264	67	75	406	- 5
Sherrie Miday	479	56	29	85	0	0	0	0	0	0	90	249	86	139	474	+ 5
Brian Mooney	484	58	26	84	0	0	0	0	0	0	67	256	97	148	501	- 17
Lauren C. Moore	586	56	36	92	0	0	0	0	0	0	70	298	65	245	608	- 22
Mollie Ann Murphy	543	58	42	100	0	1	1	0	0	0	73	247	84	239	570	- 27
Jennifer O'Donnell	488	55	48	103	0	0	0	0	1	1	97	271	83	140	494	- 6
John P. O'Donnell	405	54	36	90	0	0	0	1	0	1	100	231	49	115	395	+ 10
John J. Russo	405	62	28	90	0	0	0	1	0	1	96	252	53	94	399	+ 6
Nancy Margaret Russo	253	59	27	86	0	0	0	1	0	1	91	123	68	57	248	+ 5
Jeffrey P. Saffold	416	61	27	88	0	0	0	0	0	0	102	242	80	80	402	+ 14
Andrew J. Santoli	456	55	31	86	0	1	1	0	1	1	78	269	81	114	464	- 8
Michael P. Shaughnessy	432	53	39	92	0	1	1	0	0	0	113	234	68	109	411	+ 21
Brendan J. Sheehan	188	27	6	33	0	0	0	0	0	0	35	121	44	21	186	+ 2
John J. Spellacy	406	55	23	78	0	0	0	0	0	0	69	258	75	82	415	- 9
Joan Synenberg	440	57	20	77	0	1	1	0	0	0	82	259	71	105	435	+ 5
Deborah M. Turner	489	57	20	77	0	0	0	0	0	0	74	254	96	142	492	- 3
William F.B. Vodrey	484	56	32	88	0	1	1	0	0	0	90	216	96	170	482	+ 2
TOTALS	15261	1877	970	2847	2	5	7	8	3	11	2783	8442	2624	4259	15325	- 64

Corrections/Adjustments