

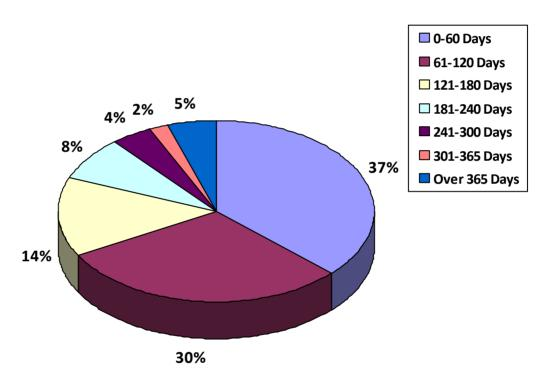
Age of Active Pending Caseloads

As of 2/4/2025 7:16:42 AM

For this measure only active pending cases are included in the analysis. An active pending case is one that is currently moving through the system toward final disposition and is not currently experiencing a period of inactivity such as bankruptcy proceedings on civil cases or where a defendant is unavailable for trial or sentencing on criminal cases due to capias or mental health treatment. For cases that have experienced a period of inactivity, the number of inactive days is removed from the age of the case. Additionally, cases that have been placed into programs such as diversion or treatment in lieu of conviction have been removed from the analysis. In the following chart, the total cumulative percentage may not always equal 100% due to rounding.

The Ohio Supreme Court time standard for criminal cases: 100% of all criminal cases disposed within 180 days from judge assignment

Criminal Pending Caseload



Criminal Pending Caseload

Age (days)	Number of Cases	Percent	Cumulative Percent
0-60 Days 61-120 Days	1576 1279	37%	37% 67%
121-180 Days	595	14%	81%
181-240 Days	342	8%	89%
241-300 Days	173	4%	93%
301-365 Days	95	2%	95%
Over 365 Days	232	5%	100%
Total	4292		



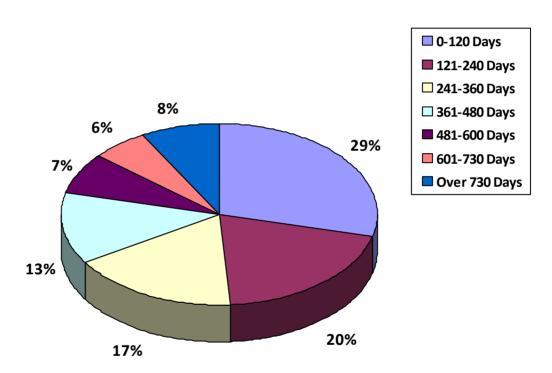
Age of Active Pending Caseloads Prof Torts

As of 2/4/2025 7:16:45 AM

For this measure only active pending cases are included in the analysis. An active pending case is one that is currently moving through the system toward final disposition and is not currently experiencing a period of inactivity such as an interlocutory appeal or bankruptcy stay. For cases that have experienced a period of inactivity, the number of inactive days is removed from the age of the case. The age of an active case is measured as the number of days from filing until the time of measurement.

The Ohio Supreme Court time standard for the case type Professional Tort: 100% of all Professional Tort Cases disposed within 24 months from filing.

Prof Torts



	Number of		Cumulative
Age (days)	Cases	Percent	Percent
0-120 Days	110	29%	29%
121-240 Days	76	20%	49%
241-360 Days	65	17%	66%
361-480 Days	49	13%	79%
481-600 Days	28	7%	86%
601-730 Days	21	6%	92%
Over 730 Days	29	8%	100%
Total	378		



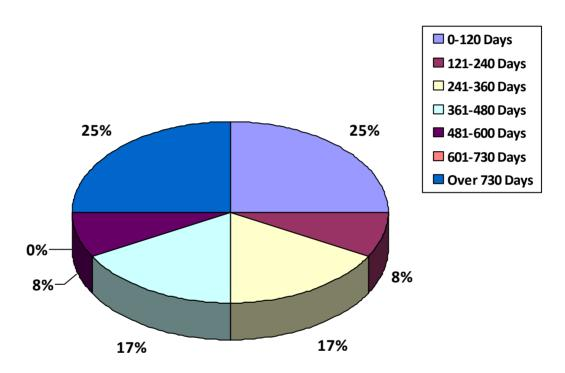
Age of Active Pending Caseloads Prod Liab

As of 2/4/2025 7:16:45 AM

For this measure only active pending cases are included in the analysis. An active pending case is one that is currently moving through the system toward final disposition and is not currently experiencing a period of inactivity such as an interlocutory appeal or bankruptcy stay. For cases that have experienced a period of inactivity, the number of inactive days is removed from the age of the case. The age of an active case is measured as the number of days from filing until the time of measurement.

The Ohio Supreme Court time standard for the case type Product Liability: 100% of all Product Liability Cases disposed within 24 months from filing.

Prod Liab



Total	12		
Over 730 Days	3	25%	100%
601-730 Days	0	0%	75%
481-600 Days	1	8%	75%
361-480 Days	2	17%	67%
241-360 Days	2	17%	50%
121-240 Days	1	8%	33%
0-120 Days	3	25%	25%
Age (days)	Number of Cases	Percent	Cumulative Percent



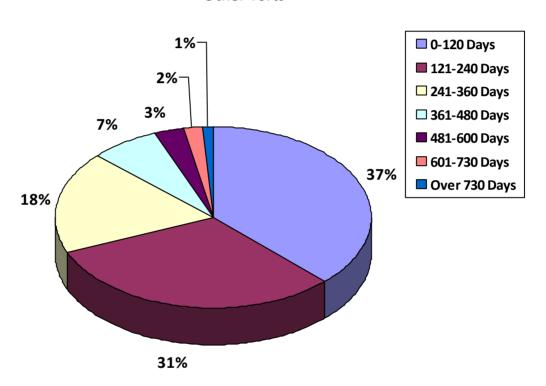
Age of Active Pending Caseloads Other Torts

As of 2/4/2025 7:16:45 AM

For this measure only active pending cases are included in the analysis. An active pending case is one that is currently moving through the system toward final disposition and is not currently experiencing a period of inactivity such as an interlocutory appeal or bankruptcy stay. For cases that have experienced a period of inactivity, the number of inactive days is removed from the age of the case. The age of an active case is measured as the number of days from filing until the time of measurement.

The Ohio Supreme Court time standard for the case type Other Torts: 100% of all Other Tort Cases disposed within 24 months from filing.

Other Torts



	Number of		Cumulative
Age (days)	Cases	Percent	Percent
0-120 Days	827	37%	37%
121-240 Days	681	31%	68%
241-360 Days	395	18%	86%
361-480 Days	163	7%	93%
481-600 Days	72	3%	96%
601-730 Days	45	2%	98%
Over 730 Days	32	1%	99%
Total	2215		



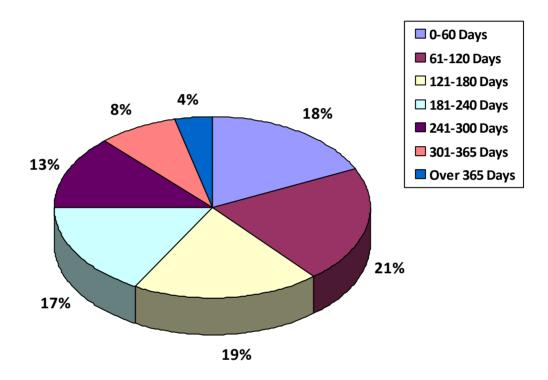
Age of Active Pending Caseloads Workers Compensation

As of 2/4/2025 7:16:45 AM

For this measure only active pending cases are included in the analysis. An active pending case is one that is currently moving through the system toward final disposition and is not currently experiencing a period of inactivity such as an interlocutory appeal or bankruptcy stay. For cases that have experienced a period of inactivity, the number of inactive days is removed from the age of the case. The age of an active case is measured as the number of days from filing until the time of measurement.

The Ohio Supreme Court time standard for case Workers Compensation Cases: 100% of all Workers Compensation Cases disposed within 12 months from filing.

Workers Compensation



	Number		Communications
	Number of		Cumulative
Age (days)	Cases	Percent	Percent
0-60 Days	193	18%	18%
61-120 Days	223	21%	39%
121-180 Days	205	19%	58%
181-240 Days	178	17%	75%
241-300 Days	140	13%	88%
301-365 Days	90	8%	96%
Over 365 Days	45	4%	100%
Total	1074		



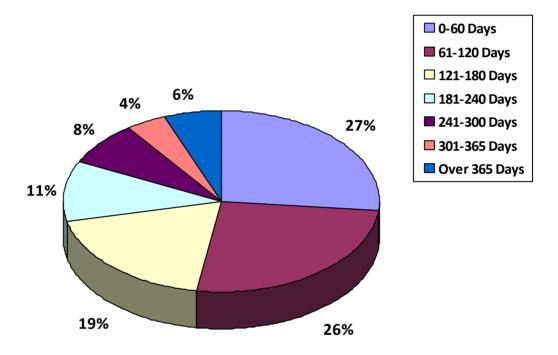
Age of Active Pending Caseloads Foreclosures

As of 2/4/2025 7:16:45 AM

For this measure only active pending cases are included in the analysis. An active pending case is one that is currently moving through the system toward final disposition and is not currently experiencing a period of inactivity such as an interlocutory appeal or bankruptcy stay. For cases that have experienced a period of inactivity, the number of inactive days is removed from the age of the case. The age of an active case is measured as the number of days from filing until the time of measurement.

The Ohio Supreme Court time standard for case type Foreclosures: 100% of all Foreclosures disposed within 12 months from filing.

Foreclosures



	Number of
Age (days)	Cases
0-60 Days	697
61-120 Days	666
121-180 Days	500
181-240 Days	273
241-300 Days	204
301-365 Days	112
Over 365 Days	147
Total	2599

	Cumulative	
Percent	Percent	
27%	27%	
26%	53%	
19%	72%	
11%	83%	
8%	91%	
4%	95%	
6%	101%	



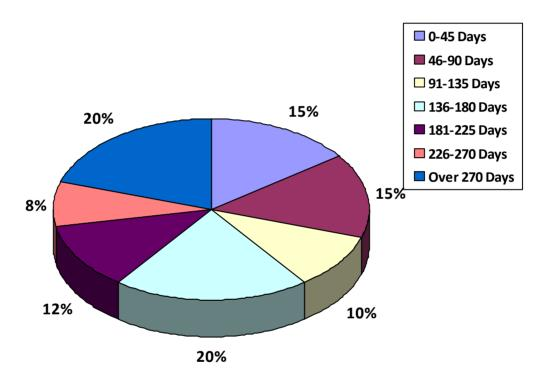
Age of Active Pending Caseloads Administrative Appeals

As of 2/4/2025 7:16:45 AM

For this measure only active pending cases are included in the analysis. An active pending case is one that is currently moving through the system toward final disposition and is not currently experiencing a period of inactivity such as an interlocutory appeal or bankruptcy stay. For cases that have experienced a period of inactivity, the number of inactive days is removed from the age of the case. The age of an active case is measured as the number of days from filing until the time of measurement.

The Ohio Supreme Court time standard for case type Administrative Appeals: 100% of all Administrative Appeal Cases disposed within 9 months from filing.

Administrative Appeals



	Number of		Cumulative
Age (days)	Cases	Percent	Percent
0-45 Days	6	15%	15%
46-90 Days	6	15%	30%
91-135 Days	4	10%	40%
136-180 Days	8	20%	60%
181-225 Days	5	12%	72%
226-270 Days	3	8%	80%
Over 270 Days	8	20%	100%
Total	40		



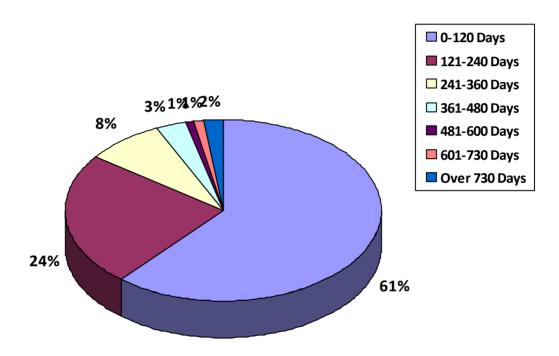
Age of Active Pending Caseloads Other Civil

As of 2/4/2025 7:16:45 AM

For this measure only active pending cases are included in the analysis. An active pending case is one that is currently moving through the system toward final disposition and is not currently experiencing a period of inactivity such as an interlocutory appeal or bankruptcy stay. For cases that have experienced a period of inactivity, the number of inactive days is removed from the age of the case. The age of an active case is measured as the number of days from filing until the time of measurement.

The Ohio Supreme Court time standard for the case type Other Civil: 100% of all Other Civil Cases disposed within 24 months from filing.

Other Civil



Age (days)	Number of Cases
0-120 Days	2874
121-240 Days	1113
241-360 Days	380
361-480 Days	151
481-600 Days	67
601-730 Days	53
Over 730 Days	80
Total	4718

Percent	Cumulative Percent
61%	61%
24%	85%
8%	93%
3%	96%
1%	97%
1%	98%
2%	100%