

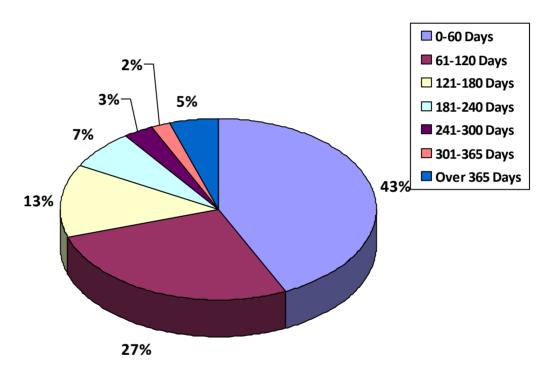
Age of Active Pending Caseloads

As of 11/15/2024 2:42:28 PM

For this measure only active pending cases are included in the analysis. An active pending case is one that is currently moving through the system toward final disposition and is not currently experiencing a period of inactivity such as bankruptcy proceedings on civil cases or where a defendant is unavailable for trial or sentencing on criminal cases due to capias or mental health treatment. For cases that have experienced a period of inactivity, the number of inactive days is removed from the age of the case. Additionally, cases that have been placed into programs such as diversion or treatment in lieu of conviction have been removed from the analysis. In the following chart, the total cumulative percentage may not always equal 100% due to rounding.

The Ohio Supreme Court time standard for criminal cases: 100% of all criminal cases disposed within 180 days from judge assignment

Criminal Pending Caseload



Criminal Pending Caseload

Age (days)	Number of Cases	Percent	Cumulative Percent
0-60 Days	1813	43%	43%
61-120 Days	1133	27%	70%
121-180 Days	546	13%	83%
181-240 Days	296	7%	90%
241-300 Days	119	3%	93%
301-365 Days	85	2%	95%
Over 365 Days	232	5%	100%
Total	4225		



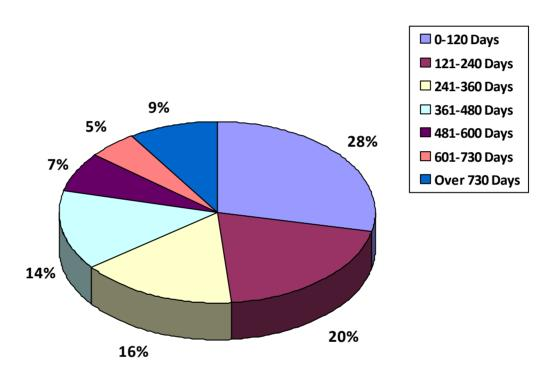
Age of Active Pending Caseloads Prof Torts

As of 11/15/2024 2:42:31 PM

For this measure only active pending cases are included in the analysis. An active pending case is one that is currently moving through the system toward final disposition and is not currently experiencing a period of inactivity such as an interlocutory appeal or bankruptcy stay. For cases that have experienced a period of inactivity, the number of inactive days is removed from the age of the case. The age of an active case is measured as the number of days from filing until the time of measurement.

The Ohio Supreme Court time standard for the case type Professional Tort: 100% of all Professional Tort Cases disposed within 24 months from filing.

Prof Torts



	Number of		Cumulative
Age (days)	Cases	Percent	Percent
0-120 Days	105	28%	28%
121-240 Days	75	20%	48%
241-360 Days	59	16%	64%
361-480 Days	51	14%	78%
481-600 Days	27	7%	85%
601-730 Days	18	5%	90%
Over 730 Days	35	9%	99%
Total	370		



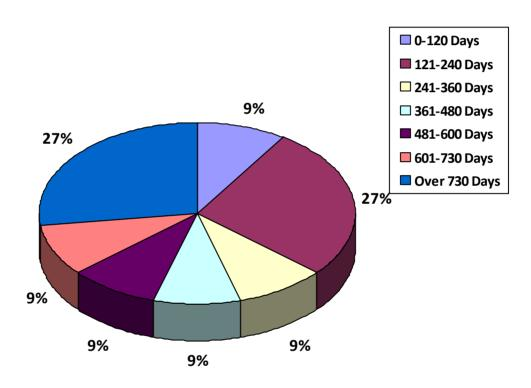
Age of Active Pending Caseloads Prod Liab

As of 11/15/2024 2:42:31 PM

For this measure only active pending cases are included in the analysis. An active pending case is one that is currently moving through the system toward final disposition and is not currently experiencing a period of inactivity such as an interlocutory appeal or bankruptcy stay. For cases that have experienced a period of inactivity, the number of inactive days is removed from the age of the case. The age of an active case is measured as the number of days from filing until the time of measurement.

The Ohio Supreme Court time standard for the case type Product Liability: 100% of all Product Liability Cases disposed within 24 months from filing.

Prod Liab



Age (days)	Number of Cases
0-120 Days	1
121-240 Days	3
241-360 Days	1
361-480 Days	1
481-600 Days	1
601-730 Days	1
Over 730 Days	3
Total	11

Percent	Cumulative Percent
9%	9%
27%	36%
9%	45%
9%	54%
9%	63%
9%	72%
27%	99%



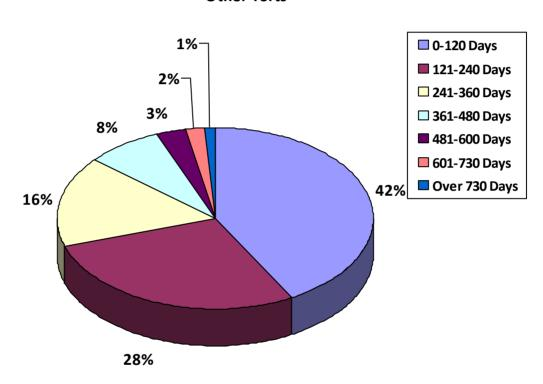
Age of Active Pending Caseloads Other Torts

As of 11/15/2024 2:42:31 PM

For this measure only active pending cases are included in the analysis. An active pending case is one that is currently moving through the system toward final disposition and is not currently experiencing a period of inactivity such as an interlocutory appeal or bankruptcy stay. For cases that have experienced a period of inactivity, the number of inactive days is removed from the age of the case. The age of an active case is measured as the number of days from filing until the time of measurement.

The Ohio Supreme Court time standard for the case type Other Torts: 100% of all Other Tort Cases disposed within 24 months from filing.

Other Torts



Age (days)	Number of Cases	Percent	Cumulative Percent
0-120 Days	915	42%	42%
121-240 Days	599	28%	70%
241-360 Days	346	16%	86%
361-480 Days	165	8%	94%
481-600 Days	73	3%	97%
601-730 Days	47	2%	99%
Over 730 Days	29	1%	100%
Total	2174		,



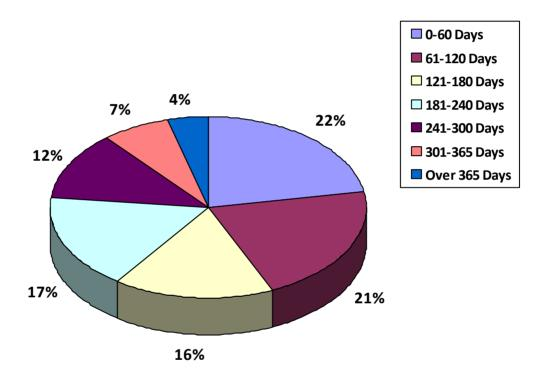
Age of Active Pending Caseloads Workers Compensation

As of 11/15/2024 2:42:31 PM

For this measure only active pending cases are included in the analysis. An active pending case is one that is currently moving through the system toward final disposition and is not currently experiencing a period of inactivity such as an interlocutory appeal or bankruptcy stay. For cases that have experienced a period of inactivity, the number of inactive days is removed from the age of the case. The age of an active case is measured as the number of days from filing until the time of measurement.

The Ohio Supreme Court time standard for case Workers Compensation Cases: 100% of all Workers Compensation Cases disposed within 12 months from filing.

Workers Compensation



	Number of		Cumulative
Age (days)	Cases	Percent	Percent
0-60 Days	239	22%	22%
61-120 Days	227	21%	43%
121-180 Days	177	16%	59%
181-240 Days	180	17%	76%
241-300 Days	130	12%	88%
301-365 Days	78	7%	95%
Over 365 Days	48	4%	99%
Total	1079		



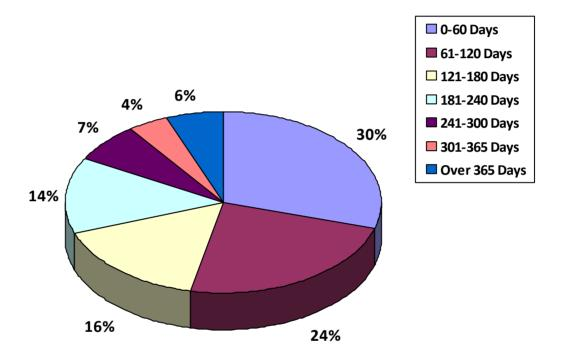
Age of Active Pending Caseloads Foreclosures

As of 11/15/2024 2:42:31 PM

For this measure only active pending cases are included in the analysis. An active pending case is one that is currently moving through the system toward final disposition and is not currently experiencing a period of inactivity such as an interlocutory appeal or bankruptcy stay. For cases that have experienced a period of inactivity, the number of inactive days is removed from the age of the case. The age of an active case is measured as the number of days from filing until the time of measurement.

The Ohio Supreme Court time standard for case type Foreclosures: 100% of all Foreclosures disposed within 12 months from filing.

Foreclosures



Age (days)	Number of Cases
0-60 Days	747
61-120 Days	595
121-180 Days	395
181-240 Days	359
241-300 Days	170
301-365 Days	102
Over 365 Days	157
Total	2525

	Cumulative	
Percent	Percent	
30%	30%	
24%	54%	
16%	70%	
14%	84%	
7%	91%	
4%	95%	
6%	101%	



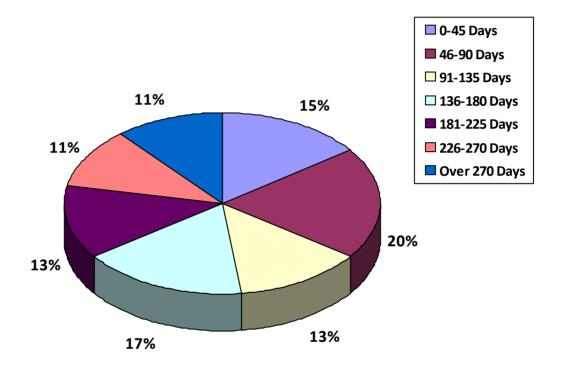
Age of Active Pending Caseloads Administrative Appeals

As of 11/15/2024 2:42:31 PM

For this measure only active pending cases are included in the analysis. An active pending case is one that is currently moving through the system toward final disposition and is not currently experiencing a period of inactivity such as an interlocutory appeal or bankruptcy stay. For cases that have experienced a period of inactivity, the number of inactive days is removed from the age of the case. The age of an active case is measured as the number of days from filing until the time of measurement.

The Ohio Supreme Court time standard for case type Administrative Appeals: 100% of all Administrative Appeal Cases disposed within 9 months from filing.

Administrative Appeals



	NI vili vi f		
	Number of		Cumulative
Age (days)	Cases	Percent	Percent
0-45 Days	7	15%	15%
46-90 Days	9	20%	35%
91-135 Days	6	13%	48%
136-180 Days	8	17%	65%
181-225 Days	6	13%	78%
226-270 Days	5	11%	89%
Over 270 Days	5	11%	100%
Total	46		

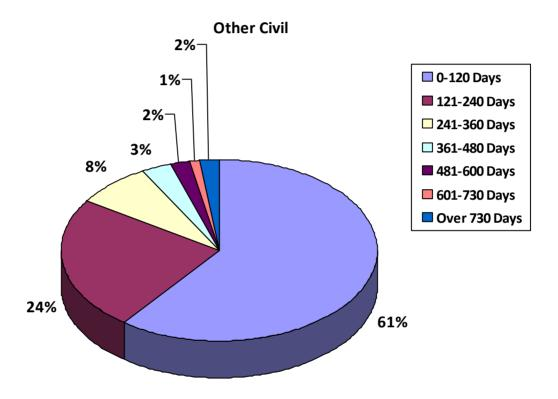


Age of Active Pending Caseloads Other Civil

As of 11/15/2024 2:42:31 PM

For this measure only active pending cases are included in the analysis. An active pending case is one that is currently moving through the system toward final disposition and is not currently experiencing a period of inactivity such as an interlocutory appeal or bankruptcy stay. For cases that have experienced a period of inactivity, the number of inactive days is removed from the age of the case. The age of an active case is measured as the number of days from filing until the time of measurement.

The Ohio Supreme Court time standard for the case type Other Civil: 100% of all Other Civil Cases disposed within 24 months from filing.



Total	4531
Over 730 Days	76
601-730 Days	41
481-600 Days	80
361-480 Days	144
241-360 Days	355
121-240 Days	1065
0-120 Days	2770
Age (days)	Cases
	Number of

	Cumulative	
Percent	Percent	
61%	61%	
24%	85%	
8%	93%	
3%	96%	
2%	98%	
1%	99%	
2%	101%	