

Statistics Report June 2008

Nancy R. McDonnell Administrative and Presiding Judge

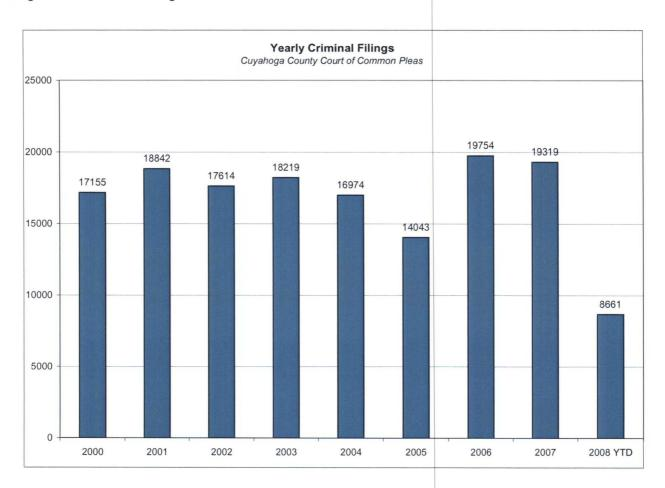
TABLE OF CONTENTS

Criminal Statistics	
Newly Filed, Re-Activated And Transferred In Cases	4
Yearly Criminal Terminations	5
Pending Criminal Cases End of Period	
Clearance Rate	7
Arrest to Disposition Timeline	
Average Arrest to Disposition Timeline (Jail Cases)	(
Average Arrest to Disposition timeline (Non-Jail Cases)	10
Average Arrest to disposition Timeline (Jail and Non-Jail Cases)	1
Arraignment Statistics	
Foreclosure Statistics	
Total Pending Judicial Foreclosure Cases Referred to Magistrates (A)	1
Total Pending Judicial Foreclosure Cases Referred to Magistrates (B)	1
Pending Tax Lien & Certificate Cases Referred to Magistrates	1
Percentage of Pending Judicial Foreclosure Cases By Filing Year	1
Judicial Foreclosure Clearance Rate Year 2006	1
Judicial Foreclosure Clearance Rate Year 2007	1
Judicial Foreclosure Clearance Rate Year 2008	2
Avg. Number of Days to Disp. (Excl. Bank. Stays & Tax Lien & Tax Cert.)	2
Avg. Number of Days to Disp. (Excl. Bank. Stays & Incl. Tax Lien & Tax Cert.)	2
Total New Judicial Foreclosure Filings	2
New Marsh of Lien./Quiet Title/Partition Filings by Month for 2006 – 2008 YTD	2
New Tax Lien & Certificate Filings by Month for Year 2006 - 2008 YTD	2
Total New Judicial Foreclosure Filings by Month for Year 2006 – 2008	2
Magistrate's Monthly Report	2
Report CMSR1062 - Judicial Foreclosure Statistics by Judge	
Monthly Summary	4
Corrections/Adjustments	1

Criminal Case Statistics

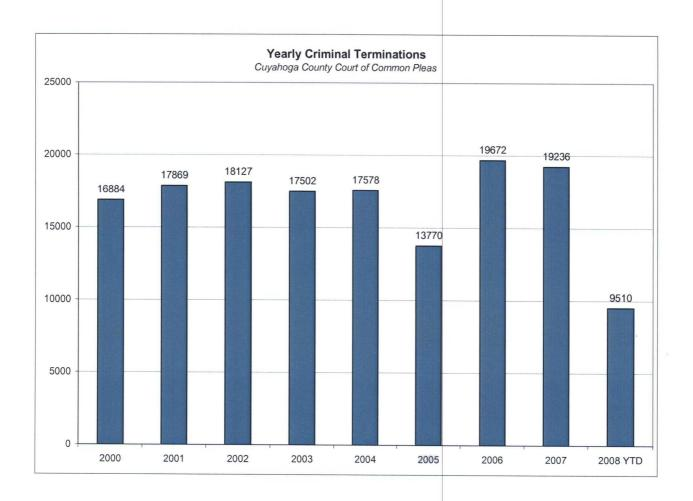
Newly Filed, Re-Activated And Transferred In Cases

The following chart is a representation of all newly filed cases in Cuyahoga County Court of Common Pleas from 2000 – June 2008. Newly filed cases are defined as having been arraigned and assigned to a Judge. Cases that are re-activated are cases where a defendant was unavailable for trial but has now become ready to proceed. Transferred cases are moved from one Judge's docket to another. This could be due to re-assignment to a mental health Judge or after additional information indicates that by Court rule, the case should have been assigned to another Judge.



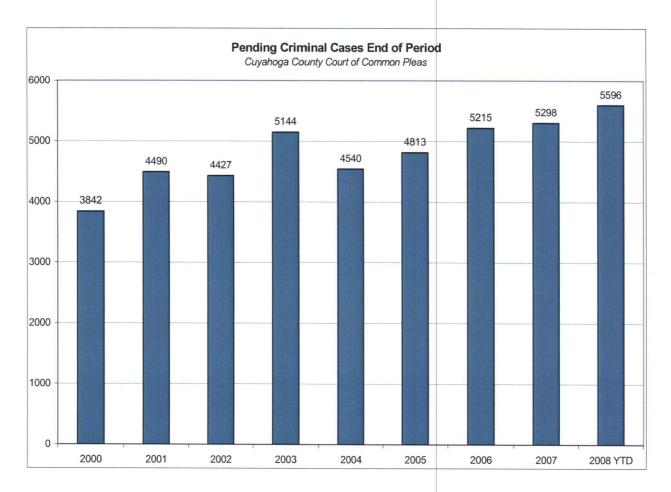
Yearly Criminal Terminations

The following chart represents the cases that have been terminated by the Court from 2000 – June 2008. These are all cases that have been terminated by trial, plea or dismissal. Also cases where a defendant has become unavailable for trial or sentencing are reported as terminated.

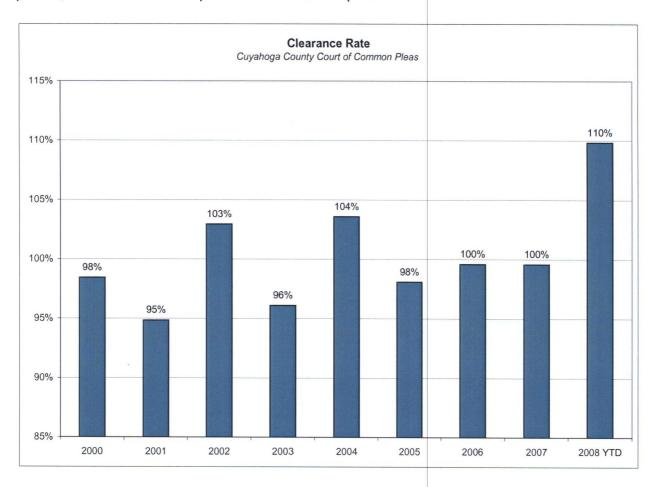


Pending Criminal Cases End of Period

The following chart represents the total number of cases pending at the end of the reporting period from 2000 – June 2008. Taking the total number of cases pending at the beginning of the period, adding all newly filed, re-activated and transferred in cases arrives at the total pending value. The total number of cases that have been terminated in the period are then subtracted from the total pending to give the value pending at the end of the period.



Clearance Rate



Arrest to Disposition Timeline

Arrest to disposition timeline is a method to measure how felony cases flow through the Cuyahoga County Criminal Justice System. By capturing how long a case takes to move from stage to stage, we can examine where problems may exist and where potential improvements in case processing can be made.

The source data was extracted from the Cuyahoga County Court of Common Pleas Case Management System. The overall population of sample data was based on cases terminated in a given month excluding cases that have gone through diversion programs. A case is defined as a defendant and all charges involved in a single incident. The time period for the extracted data is January thru June 2008.

The stages examined were:

Arrest to Indictment
Indictment to Arraignment
Arraignment to 1st Pre-Trial
1st Pre-Trial to Plea/Trial
Plea/Trial to Termination

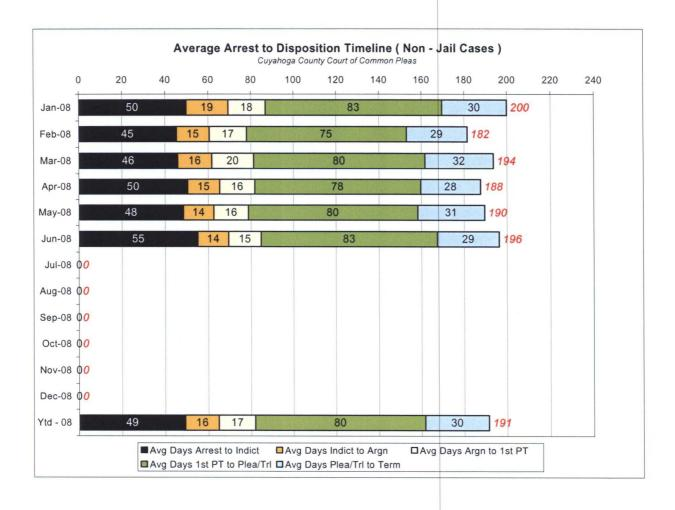
Due to the fact that each case may or may not have all of the stage date elements, a method to arrive at stage averages was applied. For a case to be included in the average for a stage there would need to be both dates for the given stage. A case would be included in the Arrest to Indictment stage if both arrest date and indictment date were available. This method was applied to each of the five stages. Next we calculated the total number of cases that met the date criteria for each of the ranges and also the total number of days between each date. To arrive at an average, the total number of days for each case in each range was calculated and divided by the total number of cases that met the date criteria. If a case had a time period or periods where the defendant was capiased or referred to the Psych Clinic, that amount of time was subtracted from the appropriate range.

The following three charts are for Jail, Non-Jail and combined Jail and Non-Jail cases. Jail and Non-Jail cases are defined by the status of the defendant at arraignment.

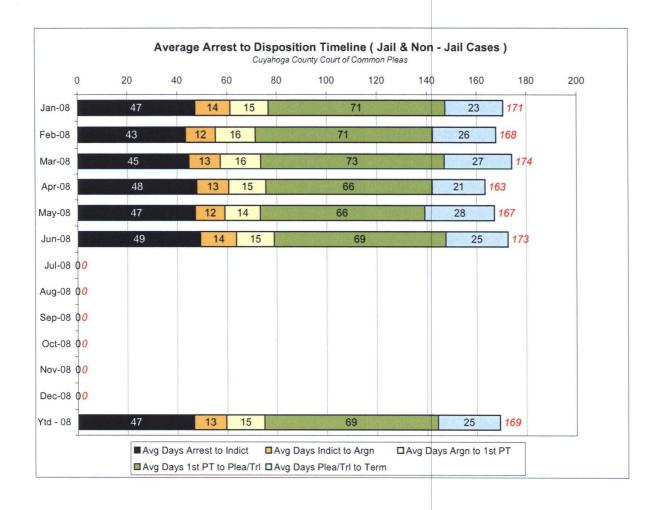
Average Arrest to Disposition Timeline (Jail Cases)



Average Arrest to Disposition timeline (Non-Jail Cases)

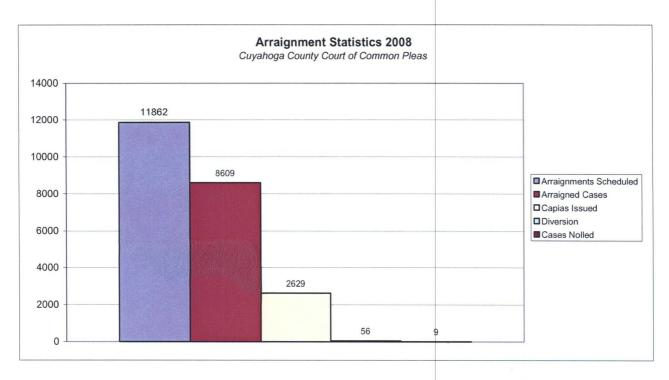


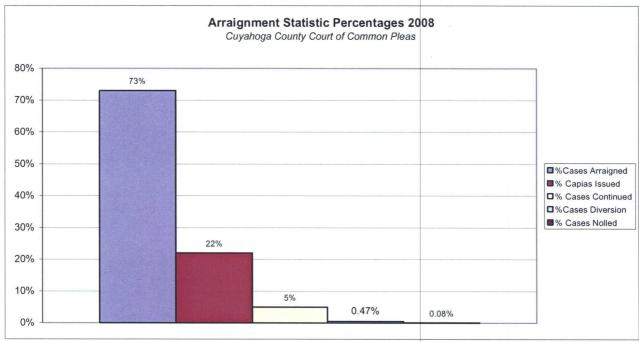
Average Arrest to disposition Timeline (Jail and Non-Jail Cases)



Arraignment Statistics

The arraignment statistics were provided by the Criminal Records Department. They are provided to give a representation of arraignment activity in the Court in 2008. These statistics include jail and non – jail arraignments.



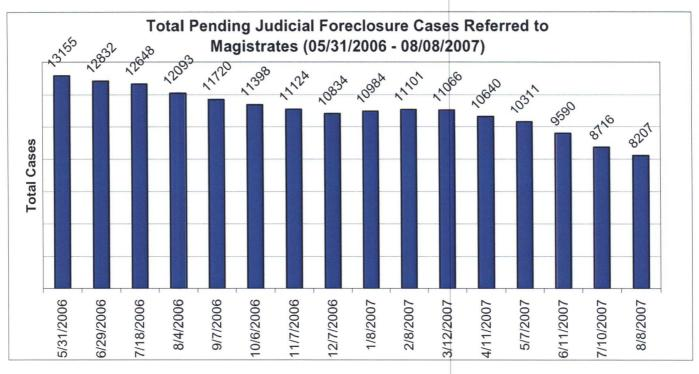


Judicial Foreclosure Statistics

¹ For clarification purposes, Foreclosure cases in this report are identified as Judicial Foreclosure filings (filing codes 1460 (Foreclosure Marsh. Of Lien), 1465(Tax Lien), 1466 (Tax Certificate), 1470 (Quiet Title), and 1480 (Partition)). These cases are different from Board of Revision Foreclosures, which are not reported here.

Total Pending Judicial Foreclosure Cases Referred to Magistrates (A)

The following chart is a display of the total number of pending Judicial Foreclosure cases referred to the Magistrates on specific dates. The table below shows the number of these cases pending for each year since 1990.



	As of:	5/31/2006	6/29/2006	7/18/2006	8/4/2006	9/7/2006	10/6/2006	11/7/2006	12/7/2006	1/8/2007		2/8/2007	3/12/2007	4/11/2007	5/7/2007	6/11/2007	7/10/2007	8/8/2007
Year																		
1990		0	0	0	0	0	0	0	0	0		0	0	0	0	0	0	0
1991		0	0	0	0	0	1	1	1	1		1	1	0	0	0	0	0
1992		0	0	0	0	0	0	0	0	0		0	0	0	0	0	0	0
1993		0	0	0	0	0	0	0	0	0		0	0	0	0	0	1	1
1994		0	0	0	0	0	0	0	0	0		0	0	0	0	0	1	1
1995		0	0	1	1	1	1	1	0	0		0	0	0	0	0	0	0
1996		2	1	1	2	2	1	1	1	1		1	1	1	1	1	1	0
1997		1	1	1	0	0	0	0	0	0		0	0	0	0	0	0	0
1998		3	2	2	1	1	1	1	1	1		1	1	1	1	1	1	1
1999		13	12	12	9	9	9	6	5	4		3	1	2	1	0	0	0
2000		43	39	34	29	23	20	18	15	8		9	4	6	5	4	3	1
2001		122	107	99	87	76	70	54	49	43		37	31	28	23	15	11	9
2002		405	351	325	278	248	210	172	157	144		122	112	95	81	75	64	55
2003		702	602	549	482	414	361	304	262	238		212	197	182	159	130	105	94
2004		1788	1549	1380	1224	1047	922	802	663	552		482	435	380	331	283	224	196
2005		5653	5004	4603	4057	3529	2884	2428	1897	1611	1	329	1169	945	855	712	508	418
2006		4423	5164	5641	5923	6370	6918	7336	7783	8360	7	7478	6591	5336	4568	3538	2588	1972
2007		0	0	0	0	0	0	0	0	21	1	426	2523	3664	4286	4831	5209	5459
2008																		
Total		13155	12832	12648	12093	11720	11398	11124	10834	10984	11	1101	11066	10640	10311	9590	8716	8207

Total Pending Judicial Foreclosure Cases Referred to Magistrates (B)


The following chart is a display of the total number of pending Judicial Foreclosure cases referred to the Magistrates on specific dates. The table below shows the number of these cases pending from each year since 1990.



	As of:	9/10/2007	10/11/2007	11/15/2007	12/14/2007	1/8/2008	2/12/2008	3/17/2008	4/10/2008	5/12/2008	6/16/2008	7/18/2008
Year												
1990		0	0	0	0	0	0	0	0	0	0	0
1991		0	0	0	0	0	0	0	0	0	0	0
1992		0	0	0	0	0	0	0	0	0	0	0
1993		1	1	1	1	0	0	0	0	0	0	0
1994		1	1	1	1	0	0	0	0	0	0	0
1995		0	0	0	0	0	0	0	0	0	0	0
1996		0	0	0	0	0	0	0	0	0	0	0
1997		0	0	0	0	0	0	0	0	0	0	0
1998		1	1	1	1	0	0	0	0	0	0	0
1999		0	0	0	0	0	0	0	0	0	0	0
2000		1	1	1	2	2	2	2	2	0	0	0
2001		11	12	12	12	10	8	7	6	4	4	4
2002		48	51	47	45	37	34	22	21	20	18	15
2003		87	82	84	70	65	56	48	40	35	22	19
2004		174	160	163	144	134	111	90	80	74	58	53
2005	1	359	338	311	282	252	225	160	136	116	89	76
2006		1534	1341	1120	907	786	607	513	431	363	299	254
2007		5853	6477	6856	6932	6899	5504	4468	3533	2685	1975	1479
2008						115	1450	2743	3585	4329	4876	5086
Total		8070	8465	8597	8397	8300	7997	8053	7834	7626	7341	6986

Pending Tax Lien & Certificate Cases Referred to Magistrates

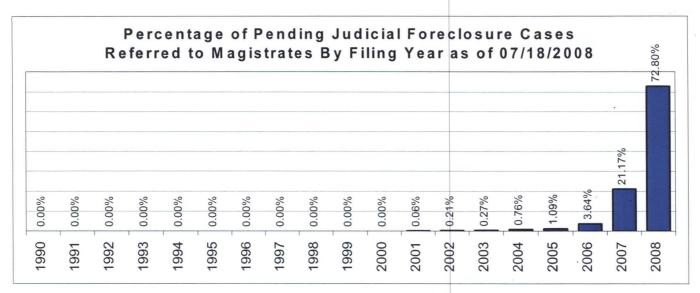
The following chart is a display of the number of pending tax Judicial Foreclosure cases referred to the Magistrates on specific dates. The table below shows the number of pending tax Judicial Foreclosure cases in each year since 1990.



	As of:	4/11/2007	5/7/2007	6/11/2007	7/10/2007	8/8/2007	9/10/2007	10/11/2007	11/15/2007	12/14/2007	1/8/2008	2/12/2008	3/17/2008	4/10/2008	5/12/2008	6/16/2008	7/18/2008
Year																	
1990		0	0	0	0	0	0	0	0	0	0	0	0	0	0	0	0
1991		0	0	0	0	0	0	0	0	0	0		0	0	0	0	0
1992		0	0	0	0	0	0	0	0	0	0	0	0	0	0	0	0
1993		0	0	0	0	0	0	0	0	0	0	0	0	0	0	0	0
1994		0	0	0	0	0	0	0	0	0	0	0	0	0	0	0	0
1995		0	0	0	0	0	0	0	0	0	0	0	0	0	0	0	0
1996		1	1	1	1	0	0	0	0	0	0	0	0	0	0	0	0
1997		0	0	0	0	0	0	0	0	0	0	0	0	0	0	0	0
1998		1	1	1	1	1	1	1	1	1	0	0	0	0	0	0	0
1999		0	0	0	0	0	0	0	0	0	0	0	0	0	0	0	0
2000		1	1	1	1	0	0	0	0	0	0	0	0	0	0	0	0
2001		10	7	7	7	6	6	6	6	6	6	5	4	4	4	4	4
2002		45	41	37	35	33	32	31	29	28	24	23	12	11	10	9	7
2003		78	70	65	51	46	42	38	36	32	29	26	17	14	13	8	5
2004		231	203	189	148	135	122	108	104	94	83	69	51	44	39	26	24
2005		520	491	453	325	272	244	224	209	193	176	159	104	87	73	52	42
2006		1202	1150	1056	892	770	673	604	533	484	424	344	274	219	175	136	118
2007		497	582	660	747	778	923	1003	1007	1007	962	791	654	532	424	350	304
2008											14	95	127	213	262	306	381
Total		2586	2547	2470	2208	2041	2043	2015	1925	1845	1718	1512	1243	1124	1000	891	885

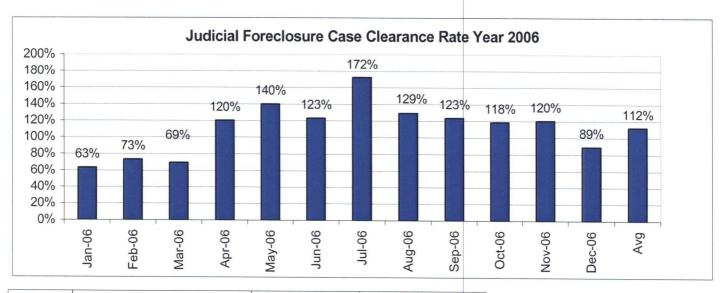
Percentage of Pending Judicial Foreclosure Cases By Filing Year

The following chart is a representation of the total number of pending Judicial Foreclosure cases by filing year expressed as a percentage on a specific date. The table below is the supporting data for this chart.



	As of:	7/18/2008	% of Total
Year			
1990		0	0.00%
1991		0	0.00%
1992		0	0.00%
1993		0	0.00%
1994		0	0.00%
1995		0	0.00%
1996		0	0.00%
1997		0	0.00%
1998		() (0.00%
1999		0	0.00%
2000		0	0.00%
2001		4	0.06%
2002		15	0.21%
2003		19	0.27%
2004		53	0.76%
2005		76	1.09%
2006		254	3.64%
2007		1479	21.17%
2008		5086	72.80%
Total		6986	100.00%

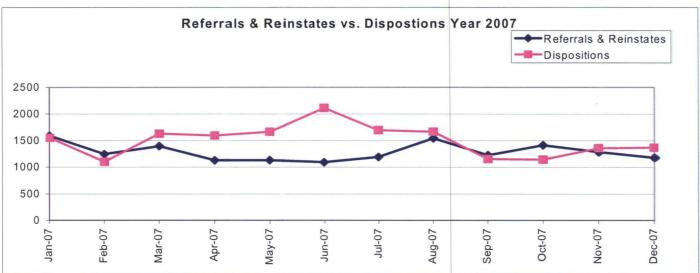
Judicial Foreclosure Clearance Rate Year 2006



	Referrals & Reinstates	Dispositions	Clearance Rate
Jan-06	1173	743	63%
Feb-06	1275	933	73%
Mar-06	1439	996	69%
Apr-06	997	1198	120%
May-06	1173	1643	140%
Jun-06	1205	1482	123%
Jul-06	970	1669	172%
Aug-06	1252	1616	129%
Sep-06	1246	1537	123%
Oct-06	1367	1619	118%
Nov-06	1352	1624	120%
Dec-06	1343	1193	89%
Avg	1233	1354	112%
Total	14792	16253	

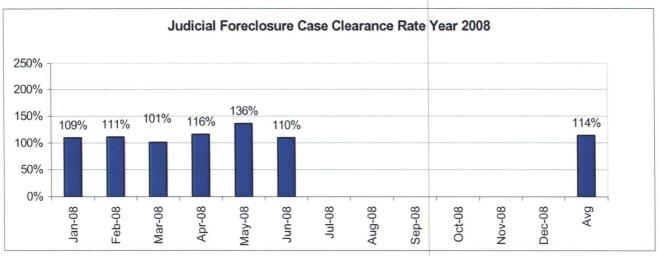
Judicial Foreclosure Clearance Rate Year 2007

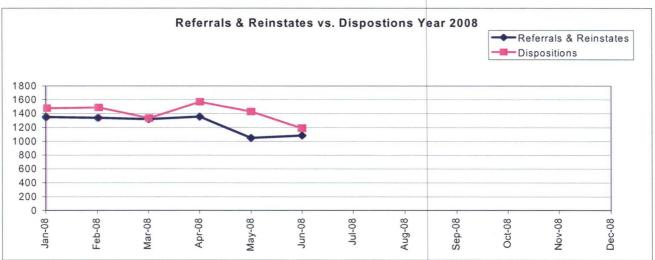




	Referrals & Reinstates	Dispositions	Clearance Rate
Jan-07	1591	1550	97%
Feb-07	1242	1095	88%
Mar-07	1393	1628	117%
Apr-07	1123	1592	142%
May-07	1126	1663	148%
Jun-07	1088	2109	194%
Jul-07	1187	1695	143%
Aug-07	1541	1666	108%
Sep-07	1222	1150	94%
Oct-07	1410	1138	81%
Nov-07	1280	1354	106%
Dec-07	1173	1365	116%
Avg	1281	1500	117%
Total	15376	18005	

Judicial Foreclosure Clearance Rate Year 2008

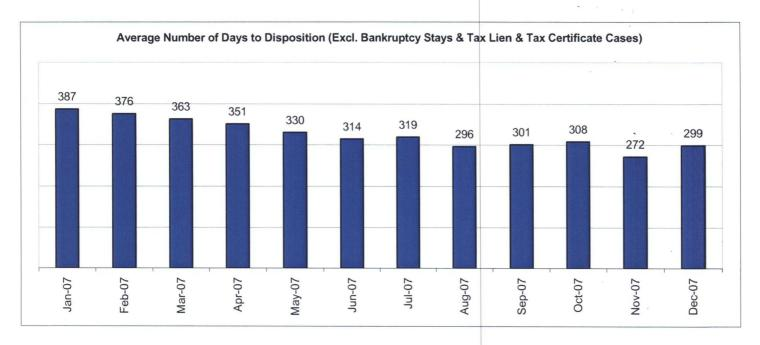


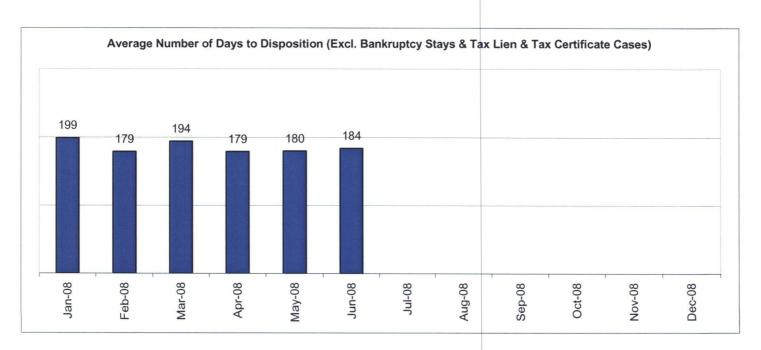


	Referrals & Reinstates	Dispositions	Clearance Rate
Jan-08	1346	1473	109%
Feb-08	1335	1483	111%
Mar-08	1317	1330	101%
Apr-08	1353	1567	116%
May-08	1048	1425	136%
Jun-08	1084	1188	110%
Jul-08			
Aug-08			
Sep-08			
Oct-08			
Nov-08			
Dec-08			
Avg	1247	1411	114%
Total	7483	8466	

Avg. Number of Days to Disp. (Excl. Bank. Stays & Tax Lien & Tax Cert.)

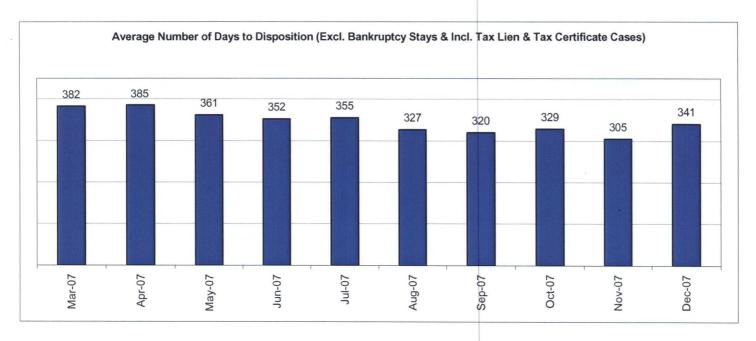
The average number of days to disposition is the number of days from filing to a final disposition entry being filed with the Clerk of Court. The data sample is based on all judicial foreclosure cases terminated by decree or dismissal (cases terminated by bankruptcy are not included) in a month. Each case is examined to determine the number of days between filing and termination with the periods that a case may have been in bankruptcy subtracted. Adding the total days of all of the cases minus bankruptcy periods and dividing by the total number of cases calculates the average. In the following chart, tax judicial foreclosure cases are excluded.





Avg. Number of Days to Disp. (Excl. Bank. Stays & Incl. Tax Lien & Tax Cert.)

The average number of days to disposition is the number of days from filing to a final disposition entry being filed with the Clerk of Court. The data sample is based on all Judicial Foreclosure cases terminated by decree or dismissal (cases terminated by bankruptcy are not included) in a month. Each case is examined to determine the number of days between filing and termination with the periods that a case may have been in bankruptcy subtracted. Adding the total days of all of the cases minus bankruptcy periods and dividing by the total number of cases calculates the average. In the following chart, all types of Judicial Foreclosure cases are included.

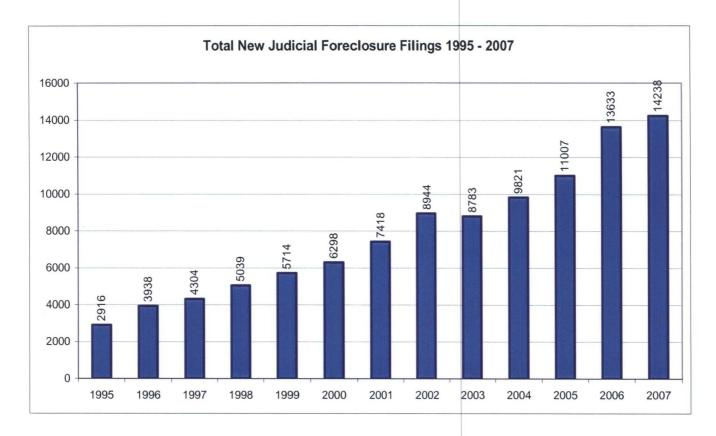




Total New Judicial Foreclosure Filings

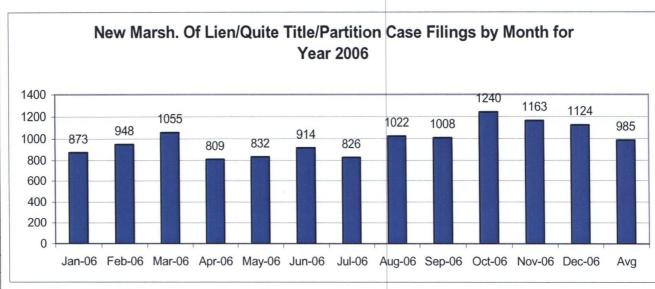
The following charts are provided as a historical view of new judicial foreclosure filings.

- 1. Total New Judicial Foreclosure Filings from 1995 2007
- 2. Total New Marsh of Lien/Quite Title/Partition Filings from 2006 2008 by Month
- 3. Total New Tax Lien & Tax Certificate Filings by Month for 2006 2008 by Month
- 4. Total New Judicial Foreclosure Filings from 2006 2008 by Month

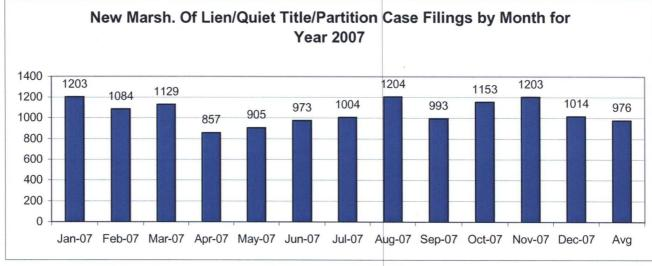


New Marsh of Lien./Quiet Title/Partition Filings by Month for 2006 - 2008 YTD

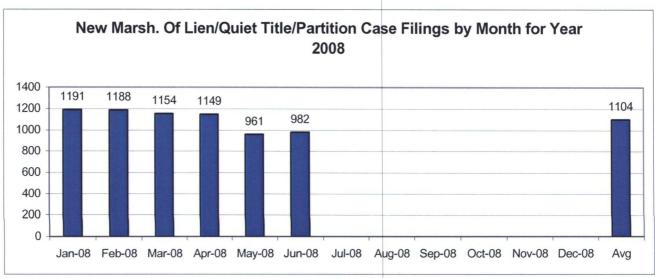
Month	# Filings
Jan-06	873
Feb-06	948
Mar-06	1055
Apr-06	809
May-06	832
Jun-06	914
Jul-06	826
Aug-06	1022
Sep-06	1008
Oct-06	1240
Nov-06	1163
Dec-06	1124
Avg	985
Total	11814





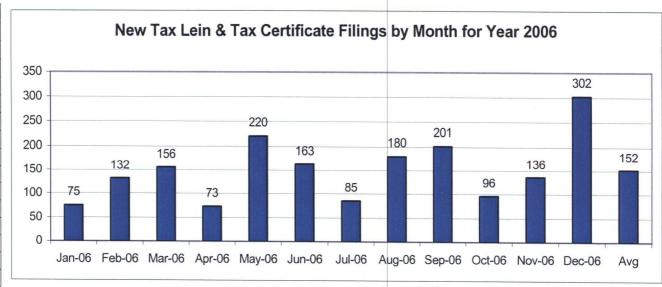






New Tax Lien & Certificate Filings by Month for Year 2006 - 2008 YTD

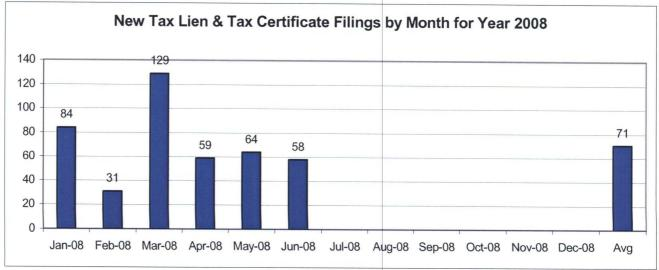
gs
75
32
56
73
20
33
35
30
01
96
36
)2
52
19







Month	# Filings
Jan-08	84
Feb-08	31
Mar-08	129
Apr-08	59
May-08	64
Jun-08	58
Jul-08	
Aug-08	
Sep-08	
Oct-08	
Nov-08	
Dec-08	
Avg	71
Total	425



Total New Judicial Foreclosure Filings by Month for Year 2006 – 2008

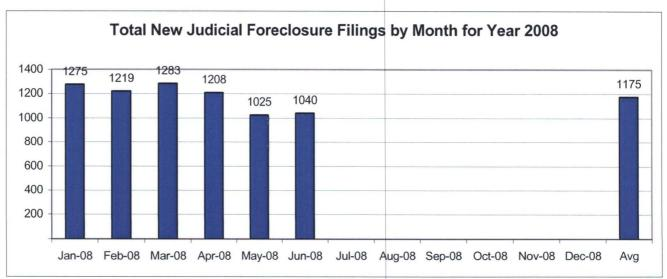
Month	#Filings
Jan-06	948
Feb-06	1080
Mar-06	1211
Apr-06	882
May-06	1052
Jun-06	1077
Jul-06	911
Aug-06	1202
Sep-06	1209
Oct-06	1336
Nov-06	1299
Dec-06	1426
Avg	1136
Total	13633







Month	#Filings
Jan-08	1275
Feb-08	1219
Mar-08	1283
Apr-08	1208
May-08	1025
Jun-08	1040
Jul-08	
Aug-08	
Sep-08	
Oct-08	
Nov-08	
Dec-08	
Avg	1175
Total	7050



Magistrate's Monthly Report

The Magistrates' Monthly Report consists of 5 reports. Below is a description of each.

Magistrate's Monthly Supplemental Journal Entry Report (R415)

Retrieves total number of supplemental entries and Decrees of Confirmation of Sheriff's sale created during a specific period. A supplemental entry is any journal created by a magistrate, which does not close out a case. For example, any magistrate's order (MG) setting a hearing, any journal entry (JE) ruling on a motion, journals confirming Sheriff's sales, etc.).

Magistrate's Full Disposition Count by Magistrate Report (R413)

Retrieves total number of cases disposed of during a specific period. The dispositions are grouped by Magistrate and then broken down by the type of disposition (i. e. Default, Dismissed with Prejudice, Dismissed without Prejudice, etc.) This report can be printed three different ways. Including tax cases (Full Dispositions), excluding tax cases (Non-Tax Dispositions), and Tax cases only (Tax Dispositions).

Magistrate's Monthly Cases Referred/Reinstated Report (R418)

Retrieves newly field cases referred to the Magistrates Dept. and cases previously disposed by the Magistrates Dept. that are reinstated and re-referred to the magistrates. The cases are separated by Tax (filing code 1465; Tax Judicial Foreclosure & 1466; Tax Certificate Judicial Foreclosure) and Non-Tax (1460; Judicial Foreclosure Marsh. Of Lien, 1480; Partition, 1470; Qujet Title, misc. (i. e. 1391; Contract Other, etc.).

Magistrate's Monthly Hearing Totals Report (R3146)

Retrieves total number of hearings held during one month. The hearings are grouped by Magistrate and then broken down by what type hearing was held (i. e. Default, Pretrial, etc.).

Magistrate's Monthly Case Load Report (R3147)

Retrieves individual caseload totals for individual magistrates during a specific period. The cases are grouped by magistrate and then broken down by case type (i. e. tax judicial foreclosure, tax certificate judicial foreclosure and non-tax judicial foreclosure).

DATE: 07/15/2008 FIME: 3:31 PM OFFICE OF THE MAGISTRATES
SUPPLEMENTAL FORECLOSURE STATISTICS MONTHLY REPORT
REPORTING PERIOD: JUNE 2008

PAGE: 1 CMSR415

SUPPLEMENTALS		
AUGUSTYN		266
BAKER		487
BUCHA		395
CUTHBERT		486
DYKE		180
GAUNTNER		385
GONZALEZ		392
HALL		446
HIPPLEY		459
JACKSON		426
KLEIN		343
LUCAS		239
OLSZTYN		492
WEISS		189
UNACCOUNTED	FOR	2
	TOTAL	5187
CONFIRMATIONS		
	TOTAL	507

OFFICE OF THE MAGISTRATES

DATE: 07/15/2008

ГІМЕ: 3:36 PM

Full Disposition Count by Magistrate REPORTING PERIOD: FROM 06/01/2008 TO 06/30/2008

PAGE: 1 CMSR413

MagID	Dispose Type	Tax Cert.	Tax Treas.	Total		
KCA					Decrees	680
	Bank	0	0	5	Defaults	553
	Def	0	0	22	Other	127
	Dism	0	0	26	Court Trial	0
	Ref. Vacate	0	0	0	Dismissals	412
	Court Trial	0	0	0	D 1	06
	Other	0	0	1	Bankruptcy	96
MAG'S T	TOTAL	0	0	<u>54</u>	Ref. Vacated	0
					Grand Total	1188
GDB	Bank	0	0	7		
	Def	0	0	53		
	Dism	0	0	34		
	Ref. Vacate	0	0	0		
	Court Trial	0	0	0		
	Other	0	0	11		
MAG'S T	<u> FOTAL</u>	0	0	<u>105</u>		
SMB	Bank	0	0	2		
	Def	0	0	48		
	Dism	0	0	27		
	Ref. Vacate	0	0	0		
	Court Trial	0	0	0		
	Other	0	0	4		
MAG'S	<u>FOTAL</u>	0	0	<u>81</u>		
ADC						
ARC	Bank	0	0	8		ė
	Def .	0	0	43		
	Dism	0	0	45		
	Ref. Vacate	0	0	0		
	Court Trial	0	0	0		
	Other	0	0	7		
MAG'S	<u> FOTAL</u>	0	0	<u>103</u>		
	Vertical Ver					
JTD	Bank	0	0	4		
	Def	0	0	42		
	Dism	0	0	16		
	Ref. Vacate	0	0	0		
	Court Trial	0	0	0		
	Other	0	1	15		
MAG'S	<u> FOTAL</u>	0	1	<u>77</u>		
TMG	Doul:	0	10	2		
	Bank	0	0	3		
	Def Dism	0	0	53 20		
	Ref. Vacate	0	0	0		
	Court Trial	0	0	0		
	Other	0	0	11		
MAG'S T	ΓΟΤΑL	0	0	<u>87</u>		
TG	Donk	0	0	0		
	Bank	0	0	9		
	Def Dism	0	0	19 23		
	Ref. Vacate	0	0	0		
	Court Trial	0	0	0		
	Other	0	0	9		7
MAG'S T	ΓΟΤΑL	0	0	<u>60</u>		
SNH	Bank	0	0	7		
SNH	Bank Def Dism	0 0 0	0 0 0	7 41 37		

OFFICE OF THE MAGISTRATES

Full Disposition Count by Magistrate REPORTING PERIOD: FROM 06/01/2008 TO 06/30/2008

PAGE: 2 CMSR413

MagID	Dispose Type	Tax Cert.	Tax Treas.	Total
	Court Trial	0	0	0
	Other	0	0	9
MAG'S T	TOTAL	0	0	94
КН				
	Bank	0	0	19
	Def	0	0	23
	Dism Ref. Vacate	0	0	63
	Court Trial	0	0	0
	Other	0	0	5
MAG'S T		0	0	110
JLJ				
JLJ	Bank	0	0	9
	Def	0	0	79
	Dism	0	0	24
	Ref. Vacate	0	0	0
	Court Trial	0	0	0
	Other	0	0	8
MAG'S T	<u>rotal</u>	0	0	<u>120</u>
MK				
	Bank	0	0	7
	Def	0	0	56
	Dism	0	0	26
	Ref. Vacate	0	0	0
	Court Trial Other	0	0	0
MAG'S T		0	0	<u>92</u>
PL				
I L	Bank	0	0	0
	Def	8	0	8
	Dism	15	16	31
	Ref. Vacate	0	0	0
	Court Trial	0	0	0
. *	Other	1	9	10
MAG'S T	TOTAL	24	25	<u>49</u>
CEO				
	Bank	0	0	16
	Def	0	0	60
	Dism	0	0	22
	Ref. Vacate Court Trial	0	0	0
	Other	0	0	0
MAG'S T		0	0	<u>107</u>
CW	Danila	^		
	Bank Def	0	0	0
	Dism	6 13	0 5	6 18
	Ref. Vacate	0	0	0
	Court Trial	0	0	0
	Other	4	21	25
MAG'S T	TOTAL	23	26	<u>49</u>

DATE: 07/15/2008

ΓΙΜΕ: 3:36 PM

DATE: 07/15/2008 **FIME:** 03:37 PM

OFFICE OF THE MAGISTRATES
MAGISTRATE'S MONTHLY REF/REIN CASES
FROM 06/01/2008 TO 06/30/2008

CMSR418

MAGISTRATE	Tax Treas.	NEW REFE Tax Cert.	RRALS Non-Tax	Total	Tax Treas.	REINSTA Tax Cert.	ATED Non-Tax	Total
AUGUSTYN/KEVIN/C	0	0	45	45	0	0	5	5
BAKER/GAIL/D	0	0	88	88	0	0	8	8
BUCHA/STEPHEN/M	0	0	63	63	0	0	8	8
CUTHBERT/AMY/R	0	0	90	90	0	0	2	2
DYKE/JOHN/T	0	0	60	60	0	0	7	7
GAUNTNER/TIMOTHY/M	0	0	77	77	0	0	6	6
GONZALEZ/TRACEY/	0	0	75	75	0	0	12	12
HALL/STEPHANIE/N	2	0	77	79	0	0	15	15
HEGGS/RHEBA/C	0	0	0	0	0	0	1	1
HIPPLEY/KEVIN/	0	0	88	88	0	0	10	10
JACKSON/JIM/L	0	0	85	85	0	0	8	8
KLEIN/MONICA/	0	0	79	79	0	0	3	3
LUCAS/PAUL/	21	3	0	24	2	3	0	5
OLSZTYN/CHRISTOPHER/E	0	0	107	107	0	0	9	9
WEISS/CAROL/	23	1	0	24	1	0	0	1
TOTAL	46	4	934	984	3	3	94	100
COMBINED TOTAL 1084								

OFFICE OF THE MAGISTRATES MAG MONTHLY HEARING TOTALS

DATE: 07/15/2008 ΓΙΜΕ: 03:37 PM

Reporting Period: June 2008

PAGE: 1

CMSR3146

5.57		Tropostal grant and a			
1		Monthly Hearing Total	1,060		
AUGUSTYN					
Default Hearings	64				
Tax Hearings	0				
Pretrials	9				
TOTAL:	73				
BAKER					
Default Hearings	79				
Tax Hearings	0				
Pretrials	11				
TOTAL:	90				
BUCHA Default Hearings	60				
Tax Hearings	0				
Pretrials	14				
TOTAL:	74				
CUTHBERT					
Default Hearings	82				
Tax Hearings	0				
Pretrials	18				
TOTAL:	100				
DYKE					
Default Hearings	31				
Tax Hearings	0				
Pretrials	6				
TOTAL:	37				
GAUNTNER					
Default Hearings	64				
Tax Hearings	0				
Pretrials	14				
TOTAL:	78				
GONZALEZ	0.4				
Default Hearings Tax Hearings	94				
Pretrials	3				
TOTAL:	97				
HALL Defends Heavings	50				
Default Hearings Tax Hearings	58			,	
Pretrials	3				
TOTAL:	61				
HIPPLEY					
Default Hearings	93				
Tax Hearings	0				
Pretrials	1				
TOTAL:	94				
JACKSON					
Default Hearings	65				
Tax Hearings	0				

18

83

Pretrials
TOTAL:

OFFICE OF THE MAGISTRATES MAG MONTHLY HEARING TOTALS Reporting Period: June 2008

PAGE: 2 CMSR3146

KLEIN	
Default Hearings	82
Tax Hearings	0
Pretrials	8
TOTAL:	90
LUCAS	
Default Hearings	1
Tax Hearings	33
Pretrials	39
TOTAL:	73
OLSZTYN	
Default Hearings	57
Tax Hearings	0
Pretrials	14
TOTAL:	71
WEISS	
Default Hearings	18
Tax Hearings	15
Pretrials	6
TOTAL:	39

DATE: 07/15/2008

ΓΙΜΕ: 03:37 PM

DATE: 07/15/2008 TIME: 3:37 PM Office of the Magistrates Magistrate's Monthly Case Load MONTH: JUNE 2008

PAGE: 1 CMSR3147

lagistrate Name	Non Tax Total	Tax Cert.	Tax Treas.	Total Tax	Total Cases
UGUSTYN	282	0	0	0	282
AKER	509	0	0	0	509
JCHA	363	0	0	0	363
JTHBERT	494	0	0	0	494
/KE	274	5	4	9	283
UNTNER	377	0	0	0	377
ONZALEZ	645	0	0	0	645
ALL	650	0	2	2	652
PPLEY	794	0	0	0	794
CKSON	648	0	0	0	648
EIN	718	0	0	0	718
CAS	3	174	296	470	473
SZTYN	503	0	1.	1.	504
EISS	5	128	254	382	387
Non	Tax Total: 6265	Cert.Tax Total: 307	Tax Treas. Total: 557	Total Tax: 864	Total Cases: 7129

Report CMSR1062 - Judicial Foreclosure Statistics by Judge

Report CMSR1062 provides a list of judicial foreclosure case activity for each Judge. The report identifies how many cases were pending at the beginning of the period. The new cases filed and cases that were transferred in or reactivated are added to the number pending at the beginning of the period. It then shows the type and number of terminations for the period. The total terminations are subtracted from the total pending which provides the pending at the end of the period.

DATE: 09/03/2008 ΓΙΜΕ: 10:46 ΑΜ

FRIEDMAN, STUART A

Foreclosure Statistics by Judge Reporting Period: June 2008

PAGE: 1 CMSR1062

ludge						
AMBROSE, DICK Pending at Beg of Period 191		New Cases Filed 34	Cases Transf	erred In / Reactiva	ted	Total 234
Terminations Bankruptcy 9	Default 21	RefVacated 0	Court Trial	Dismiss 5	Other 3	Total 38
				Total Pending at E	nd of Period	196
BURNSIDE, JANET R Pending at Beg of Period 231		New Cases Filed 31	Cases Transf	ferred In / Reactive 3	ited	Total 265
Terminations Bankruptcy 3	Default 21	RefVacated 0	Court Trial	Dismiss 19	Other 8	Total 51
			,	Total Pending at E	and of Period	214
CALLAHAN, KENNETH R Pending at Beg of Period 292 Terminations		New Cases Filed 31	Cases Transf	ferred In / Reactive 3	ated	Total 326
Bankruptcy 3	Default 15	RefVacated 0	Court Trial 0	Dismiss 9	Other 4	Total 31
				Total Pending at E	End of Period	295
CORRIGAN, BRIAN J Pending at Beg of Period 230	Pending at Beg of Period New Cases Filed Cases Transferred In / Reaction 230 27 4			ated	Total 261	
Terminations Bankruptcy 3	Default 0	RefVacated 0	Court Trial	Dismiss 7	Other 0	Total
				Total Pending at E	End of Period	250
CORRIGAN, PETER J Pending at Beg of Period 216 Terminations		New Cases Filed 40	Cases Trans	ferred In / Reactiva	ated	Total 257
Bankruptcy 4	Default 25	RefVacated 0	Court Trial 0	Dismiss 7	Other 6	Total 42
				Total Pending at I	End of Period	215
DONNELLY, MICHAEL P Pending at Beg of Period 311 Terminations		New Cases Filed 35	Cases Trans	ferred In / Reactive 5	ated	Total 351
Bankruptcy 4	Default 9	RefVacated 0	Court Trial 0	Dismiss 25	Other 6	Total 44
				Total Pending at I	End of Period	307
FRIEDLAND, CAROLYN B Pending at Beg of Period 196		New Cases Filed 34	Cases Trans	ferred In / Reactiv 4	ated	Total 234
Terminations Bankruptcy 2	Default 22	RefVacated 0	Court Trial	Dismiss 12	Other 7	Tota 43
				Total Pending at I	End of Period	191
EDIEDMANI STIIADT A						

DATE: 09/03/2008 ΓΙΜΕ: 10:46 ΑΜ

KILBANE-KOCH, JUDITH

Foreclosure Statistics by Judge Reporting Period: June 2008

PAGE: 2 CMSR1062

Judge							1
	at Beg of Period 309		New Cases Filed 30	Cases Transf	ferred In / Reactiva 3	ited	Total 342
Terminations	Bankruptcy 9	Default 15	RefVacated 0	Court Trial 0	Dismiss 26	Other 5	Total 55
					Total Pending at E	and of Period	287
_	at Beg of Period 224		New Cases Filed 34	Cases Transl	ferred In / Reactiva	ated	Total 269
Terminations	Bankruptcy 1	Default 12	RefVacated 0	Court Trial 0	Dismiss 9	Other 3	Total 25
					Total Pending at E	and of Period	244
GALLAGHER, EILEEN Pending Terminations	A at Beg of Period 171		New Cases Filed 25	Cases Trans	ferred In / Reactive 2	ated	Total 198
Terminations	Bankruptcy 2	Default 12	RefVacated 0	Court Trial 0	Dismiss 13	Other 2	Total 29
					Total Pending at E	End of Period	169
	T at Beg of Period 221		New Cases Filed 35	Cases Trans	ferred In / Reactiva 21	ated	Total 277
Terminations	Bankruptcy 1	Default 29	RefVacated 0	Court Trial	Dismiss 17	Other 22	Total 69
					Total Pending at E	End of Period	208
GALLAGHER, HOLLIE Pending	L at Beg of Period 195		New Cases Filed 33	Cases Trans	ferred In / Reactiva 4	ated	Total 232
Terminations	Bankruptcy 3	Default 17	RefVacated 0	Court Trial 0	Dismiss 14	Other 4	Total 38
					Total Pending at E	End of Period	194
GAUL, DANIEL Pending Terminations	at Beg of Period 292		New Cases Filed 38	Cases Trans	ferred In / Reactive 5	ated	Total 335
Terminations	Bankruptcy 3	Default 20	RefVacated 0	Court Trial 0	Dismiss 19	Other 8	Total 50
					Total Pending at I	End of Period	285
	at Beg of Period 258		New Cases Filed 34	Cases Trans	ferred In / Reactive 2	ated	Total 294
Terminations	Bankruptcy 4	Default 26	RefVacated 0	Court Trial	Dismiss 11	Other 5	Total 46
					Total Pending at I	End of Period	248
VII DANE VOCH IIIDI	TH						

DATE: 09/03/2008 ΓΙΜΕ: 10:46 ΑΜ Foreclosure Statistics by Judge

Reporting Period: June 2008

PAGE: 3 CMSR1062

ludge						
Pending at Beg of Period 273		New Cases Filed 34	Cases Trans	ferred In / Reactiva 3	ted	Total 310
Terminations Bankruptcy 1	Default 23	RefVacated 0	Court Trial 0	Dismiss 9	Other 4	Total
				Total Pending at E	nd of Period	273
MATIA, DAVID T Pending at Beg of Period 211		New Cases Filed 32	Cases Trans	ferred In / Reactiva 4	ited	Total 247
Terminations Bankruptcy 3	Default 15	RefVacated 0	Court Trial 0	Dismiss 10	Other 4	Total 32
				Total Pending at E	nd of Period	215
MCCAFFERTY, BRIDGET M Pending at Beg of Period 156 Terminations		New Cases Filed 29	Cases Trans	ferred In / Reactive 2	ated	Total 187
Bankruptcy	Default 20	RefVacated 0	Court Trial 0	Dismiss 12	Other 4	Total 37
				Total Pending at E	and of Period	150
MCCORMICK, TIMOTHY Pending at Beg of Period 161		New Cases Filed 24	Cases Trans	eferred In / Reactiva	nted	Total 188
Terminations Bankruptcy 3	Default 10	RefVacated 0	Court Trial	Dismiss 17	Other 1	Total
				Total Pending at E	End of Period	157
MCDONNELL, NANCY R Pending at Beg of Period 58		New Cases Filed 8	Cases Trans	sferred In / Reactive 2	ated	Total 68
Terminations Bankruptcy 0	Default 8	RefVacated 0	Court Trial	Dismiss 4	Other 3	Total
				Total Pending at E	End of Period	53
MCGINTY, TIMOTHY J Pending at Beg of Period 220		New Cases Filed 30	Cases Trans	sferred In / Reactive	ated	Total 268
Terminations Bankruptcy 0	Default 18	RefVacated 0	Court Trial	Dismiss 16	Other 17	Total 51
				Total Pending at I	End of Period	217
MCMONAGLE, RICHARD J Pending at Beg of Period 263		New Cases Filed 26	Cases Trans	sferred In / Reactive 4	ated	Total 293
Terminations Bankruptcy	Default		Court Trial	Dismiss 11	Other 6	Total
4	17	0	U	11	U	50

DATE: 09/03/2008 ΓΙΜΕ: 10:46 ΑΜ

SUSTER, RONALD

Foreclosure Statistics by Judge

Reporting Period: June 2008

PAGE: 4 CMSR1062

* 1							
Judge							
	g at Beg of Period 257		New Cases Filed 31	Cases Transl	Ferred In / Reactivated 4		Total 292
Terminations	Bankruptcy 3	Default 9	RefVacated 0	Court Trial 0	Dismiss 9	Other 6	Total 27
					Total Pending at End of	Period	265
	ng at Beg of Period 237		New Cases Filed 30	Cases Trans	ferred In / Reactivated		Total 276
Terminations	Bankruptcy 2	Default 11	RefVacated 0	Court Trial	Dismiss 1.5	Other 4	Total 32
					Total Pending at End of	Period	244
RUSSO, JOHN J Pendin Terminations	ng at Beg of Period 182		New Cases Filed 34	Cases Trans	ferred In / Reactivated 5		Total 221
Terminations	Bankruptcy 1	Default 22	RefVacated 0	Court Trial 0	Dismiss 10	Other 4	Total 37
					Total Pending at End of	Period	184
	ng at Beg of Period 195		New Cases Filed 31	Cases Trans	ferred In / Reactivated 2		Total 228
Terminations	Bankruptcy 4	Default 5	RefVacated 0	Court Trial	Dismiss 17	Other 4	Total 30
					Total Pending at End of	Period	198
	ng at Beg of Period 205		New Cases Filed 30	Cases Trans	ferred In / Reactivated		Total 238
Terminations	Bankruptcy 1	Default 18	RefVacated 0	Court Trial 0	Dismiss 12	Other 3	Total 34
					Total Pending at End of	Period	204
	RGARET ng at Beg of Period 137		New Cases Filed 27	Cases Trans	eferred In / Reactivated		Total 167
Terminations	Bankruptcy 2	Default 23	RefVacated 0	Court Trial	Dismiss 6	Other 13	Total 44
					Total Pending at End of	Period	123
	STRICKL ng at Beg of Period 252		New Cases Filed 32	Cases Trans	eferred In / Reactivated		Total 289
Terminations	Bankruptcy 3	Default 19	RefVacated 0	Court Trial 0	Dismiss 16	Other 11	Total 49
					Total Pending at End of	f Period	240
CLICTED DONALD							

DATE: 09/03/2008 FIME: 10:46 AM Foreclosure Statistics by Judge

Reporting Period: June 2008

PAGE: 5 CMSR1062

Judge						
Pending at Beg of Period 244		New Cases Filed 21	Cases Transf	Cases Transferred In / Reactivated 7		Total 272
Terminations Bankruptcy 3	Default 10	RefVacated 0	Court Trial 0	Dismiss 9	Other 5	Total 27
				Total Pending at End of Period		245
SUTULA, JOHN D Pending at Beg of Period 320		New Cases Filed 27	Cases Transi	ferred In / Reactiva	Total 350	
Terminations Bankruptcy 7	Default 2	RefVacated 0	Court Trial	Dismiss 18	Other 3	Total 30
				Total Pending at E	and of Period	320
SUTULA, KATHLEEN ANN Pending at Beg of Period 160		New Cases Filed 34	Cases Trans	ferred In / Reactive 5	ated	Total 199
Terminations Bankruptcy 3	Default 26	RefVacated 0	Court Trial 0	Dismiss 9	Other 0	Total 38
				Total Pending at E	End of Period	161
SYNENBERG, JOAN Pending at Beg of Period 266		New Cases Filed 28	Cases Trans	ransferred In / Reactivated		Total 298
Terminations Bankruptcy 3	Default 33	RefVacated 0	Court Trial	Dismiss 11	Other 3	Total 50
				Total Pending at E	End of Period	248
TERRY, STEVEN J Pending at Beg of Period 217			Total 258			
Terminations Bankruptcy 2	Default 24	RefVacated 0	Court Trial	Dismiss 9	Other 9	Total 44
				Total Pending at I	End of Period	214
VILLANUEVA, JOSE` A Pending at Beg of Period 258		New Cases Filed 34	Cases Trans	ferred In / Reactive	ated	Total 296
Terminations Bankruptcy 2	Default 21	RefVacated 0	Court Trial 0	Dismiss 12	Other 3	Total 38
				Total Pend ing at I	End of Period	258

Monthly Summary

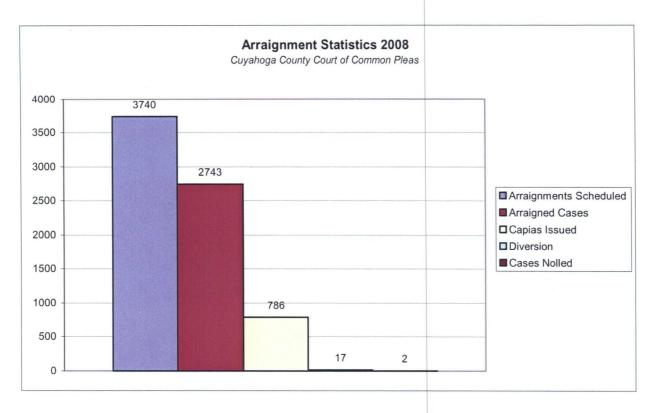
MONTHLY SUMMARY June 2008

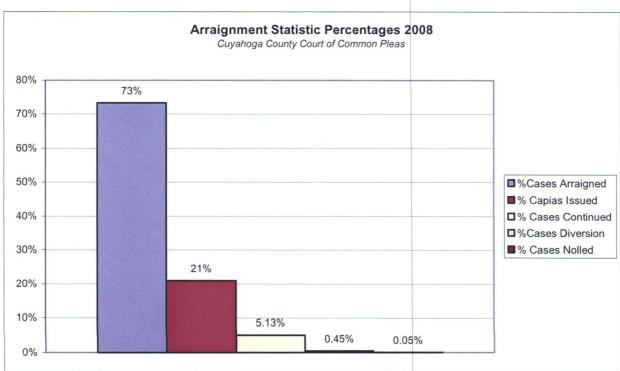
		ASSIGNED		JURY TRIALS			PENDING				+		
NAME	PEND	CV	CR :	TOTAL	CV	CR	TOTAL	DISP	CV	FR	CR	TOTAL	-
Dick Ambrose	762	94	64	158	1	1	2	174	323	197	226	746	+ 16
Janet R. Burnside	677	85	65	150	2	0	2	152	291	217	167	675	+ 2
Kenneth R. Callahan	916	84	57	141	0	1	1	183	380	326	168	874	+ 42
Brian J. Corrigan	834	90	45	135	0	1	1	77	444	250	198	892	- 58
Peter J. Corrigan	685	87	50	137	1	2	3	145	302	235	140	677	+ 8
Michael P. Donnelly	852	82	56	138	1	0	1	147	375	316	152	843	+ 9
Carolyn B. Friedland	769	87	62	149	1	1	2	134	374	205	205	784	- 15
Stuart A. Friedman	891	91	55	146	0	0	0	156	329	298	254	881	+ 10
Nancy A. Fuerst	635	92	69	161	0	0	0	140	295	241	120	656	- 21
Eileen A. Gallagher	779	86	47	133	1	2	3	136	405	206	165	776	+ 3
Eileen T. Gallagher	685	106	45	151	0	2	2	168	310	207	151	668	+ 17
Hollie L. Gallagher	650	82	51	133	1	0	1	140	280	195	168	643	+7
Daniel Gaul	888	85	.60	145	0	2	2	153	347	306	227	880	+ 8
Lillian J. Greene	855	92	40	132	0	0	0	147	431	252	157	840	+ 15
Judith Kilbane Koch	859	89	53	142	0	0	0	132	432	273	164	869	- 10
David T. Matia	627	88	70	158	0	1	1	138	310	214	123	647	- 20
Bridget M. McCafferty	397	88	47	135	2	2	4	154	157	149	72	378	+ 19
Timothy McCormick	642	86	44	130	0	3	3	121	366	157	128	651	- 9
Nancy R. McDonnell	180	23	21	44	0	0	0	55	77	60	32	169	+ 11
Timothy J. McGinty	672	98	58	156	0	2	2	162	289	262	115	666	+ 6
Richard J. McMonagle	778	89	57	146	0	0	0	138	358	256	172	786	-8
Timothy E. McMonagle	744	86	47	133	0	1	1	137	340	264	136	740	+ 4
John P. O'Donnell	694	88	50	138	0	3	3	119	311	280	122	713	- 19
John J. Russo	573	87	42	129	0	2	2	129	293	193	87	573	0
Joseph D. Russo	966	85	58	143	2	1	3	158	387	252	312	951	+ 15
Michael J. Russo	713	82	56	138	0	0	0	138	312	211	190	713	0
Nancy Margaret Russo	446	92	49	141	0	0	0	125	231	142	89	462	- 16
Shirley Strickland Saffold	752	89	59	148	1	1	2	148	289	240	223	752	0
Ronald Suster	711	84	48	132	1	2	3	111	296	247	189	732	- 21
John D. Sutula	860	88	59	147	1	5	6	109	335	318	245	898	- 38
Kathleen Ann Sutula	552	90	42	132	0	1	1	126	284	161	113	558	- 6
Joan Synenberg	915	83	49	132	1	1	2	173	423	274	177	874	+ 41
Steven J. Terry	784	85	50	135	0	0	0	130	339	216	234	789	- 5
José A. Villanueva	907	83	44	127	1	2	3	140	437	282	175	894	+ 13
TOTALS	24650	2926	1769	4695	17	39	56	4695	11152	7902	5596	24650	0

Corrections/Adjustments

Corrections / Adjustments

There was an error in the Arraignment Statistics reported February 2008. Month to date figures were entered instead of year to date figures. The corrected charts below reflect year to date figures for February 2008.





Corrections / Adjustments

There was an error in the data reported on page 20 of the Statistics Report for December 2007. The error existed in the Total field of the chart for New Tax Judicial Foreclosure Filings by Month for Year 2007.

The chart on the left reflects the error. The chart on the right reflects the correction.

State of the state	Service and the service and th		
Month	# Filings	Month	# Filings
Jan-07	213	Jan-07	213
Feb-07	113	Feb-07	113
Mar-07	169	Mar-07	169
Apr-07	137	Apr-07	137
May-07	90	May-07	90
Jun-07	89	Jun-07	89
Jul-07	99	Jul-07	99
Aug-07	225	Aug-07	225
Sep-07	138	Sep-07	138
Oct-07	79	Oct-07	79
Nov-07	107	Nov-07	107
Dec-07	57	Dec-07	57
Avg	126	Avg	126
Total	1459	Total	1516

The graph is correct. It does not show a yearly total so it was not impacted by the error.

